For Teeth Requiring Endodontic Treatment, What Are the Differences in Outcomes of Restored Endodontically Treated Teeth Compared to Implant-Supported Restorations?

Mian K. Iqbal, DMD, MS¹/Syngcuk Kim, DDS, PhD²

Purpose: The clinical question this systematic review aimed to answer was "What are the differences in outcomes of restored endodontically treated teeth compared to implant-supported restorations? Therefore the aim of this study was to use systematic review to compare the survival of compromised teeth restored with either root canal therapy followed by a crown, or placement of a single-tooth implant. Materials and Methods: MEDLINE, EMBASE, and PubMed databases were searched for studies dealing with survival of single-tooth implants and restored endodontically treated teeth. A 2-step screening procedure was used to identify articles that met the inclusion/exclusion criteria. Fifty-five studies related to single-tooth implants and 13 studies related to restored root canal-treated teeth were included. The endpoint analyzed in these studies was the survival rate of the treated tooth or implant. Results: The 95% confidence intervals for the pooled estimates for the single-tooth implants and restored endodontically treated teeth were found overlapping in forest plots for all follow-up periods. This indicated no significant differences in survival between restored root canal-treated teeth and single-tooth implants. Conclusions: The results of this systematic review indicate that the decision to treat a tooth endodontically or replace it with an implant must be based on factors other than the treatment outcomes of the procedures themselves. Both nonsurgical root canal therapy followed by an appropriate restoration and single-tooth implants are excellent treatment modalities for the treatment of compromised teeth. INT J ORAL MAXILLOFAC IMPLANTS 2007;22(SUPPL):96-116

Key words: restored root canal-treated teeth, single-tooth implants, survival of root canal-treated restored teeth, survival of single-tooth implants, systematic review

The osseointegrated dental implant concept developed by Brånemark¹ for replacement of missing teeth has become a widely accepted and predictable treatment modality. Creugers and associates² performed a systematic review of single-tooth restorations supported by implants with the conclusion that single-tooth implants showed a very acceptable 4year survival rate of 97%. As a result of this, implants have been considered equitable treatment with root canal therapy as a viable option for compromised teeth. Implant placement has become a viable treatment option for the management of nonvital compromised teeth. However, the decision to restore a compromised tooth with an implant or perform root canal treatment followed by appropriate restoration depends on the clinical judgment of the practitioner. It is therefore possible that some teeth that have been removed could have been successfully treated with endodontic therapy, while others have been treated with root canal therapy when replacing them with implants would have been a better option.

¹Assistant Professor and Director, Postgraduate Program in Endodontics, Department of Endodontics, University of Pennsylvania, Robert Schattner Center, 240 South 40th Street, Philadelphia, Pennsylvania.

²Louis I. Grossman Professor and Chairman, Department of Endodontics, University of Pennsylvania, Philadelphia, Pennsylvania.

Correspondence to: Dr Mian K. Iqbal, Postgraduate Program in Endodontics, Department of Endodontics, University of Pennsylvania, Robert Schattner Center, 240 South 40th Street, Philadelphia, PA 19104. Fax: +215 573 2148. E-mail: miqbal@pobox.upenn.edu

An early consensus conference on dental implants in 1979, prior to the international introduction of osseointegrated implants, cautioned that marketing was driving this emerging technology into uncontrolled and widespread use.³ There is a great deal of concern regarding potential underuse or overuse of many medical and surgical procedures.⁴ With regard to the placement of dental implants, this concern is, at least in part, a result of the dearth of literature comparing the success rate of implants versus root canal treatment. Systematic reviews of literature have in the past yielded reproducible estimates of the survival of dental treatments.⁵ A systematic review comparing the success rates of restored endodontically treated teeth versus implants could be of great interest to patients, dental professionals, and dental insurance companies. Therefore, the aim of this study was to systematically review clinical studies of the survival of single-tooth implants and endodontically treated and restored teeth and to compare the results.

MATERIALS AND METHODS

The Academy of Osseointegration's 2006 workshop on the state of the science of implant dentistry entrusted the authors of this review to systematically review the literature to answer the following question, framed in a PICO format (problem, intervention, comparison, and outcome): "What are the differences in outcomes of restored endodontically treated teeth compared to (single tooth) implant-supported restorations?" The methodology involved in this systematic review included literature search and selection, inclusion/exclusion of studies, quality assessment, and statistical analysis.

Identification of Studies

We searched MEDLINE, EMBASE, and PubMed for the period from January 1981 to May 1, 2005 for published data on single-tooth implants using the following medical subject headings (MeSH terms) and combinations thereof: "dental," "implant," and "single." This, combined with the studies received from the Academy of Osseointegration, led to a total of 1,797 studies on implants. To find studies on endodontically treated teeth, both MeSH terms and free-text words were used, including the key words "conventional root canal treatment," "root canal therapy," "restored teeth," "outcome," "prognosis," and "survival." Websites dealing with dental implants and root canal treatment and reference lists in published articles were manually searched. A total of 430 studies on restored endodontically treated teeth were identified for initial screening. Of the single-tooth implant studies that were retrieved through this search, only those that examined survival as an outcome were selected. The selection of studies on single-tooth implants was based on the criteria listed in Table 1. With respect to endodontic studies, only those from which data related to clinical survival of the root canal-treated teeth restored with crowns could be extracted were selected. The detailed selection criteria for restored root canal-treated teeth are listed in Table 2. The success/survival criteria for implants are listed in Table 3. Root canal-treated teeth were considered to be surviving if they were present in the mouth. Failure was assumed if the tooth had been extracted or extraction was planned. Great efforts were undertaken to obtain the survival rates of restored root canal-treated teeth from studies before their exclusion, and a number of times the authors of the study were contacted.

Methods of Review and Quality Assessment

The titles and abstracts of all reports identified through the electronic searches were assessed independently by 2 reviewers to establish whether the studies met the inclusion criteria. Studies rejected at subsequent stages were recorded in the table of excluded studies, and the reasons for exclusion were recorded. The literature search yielded a total of 1,797 citations for dental implants. After the titles and abstracts were screened, 1,712 were excluded. Full-text copies of the remaining 85 studies were obtained for more detailed evaluation.^{2,6-89} Of the 85 identified by the literature search, 55 single-tooth implant studies⁶⁻⁶⁰ met the inclusion criteria for the systematic review (Table 4). The reasons for excluding the other 30 studies^{2,61–89} from the analysis are reported in the Web edition of this article. Similarly the titles and abstracts of 430 citations for restored endodontically treated teeth were screened, and the full text of 46 studies^{17,90-134} was retrieved for detailed analysis. Only 13 studies^{17,90-101} met the inclusion criteria (Table 5). The reasons for exclusion of the remaining 33 studies¹⁰²⁻¹³⁴ are reported in the Web edition of this article. At the second stage of selection agreement beyond chance on which articles to include or exclude was measured using Cohen's kappa statistic, and any disagreement was resolved by discussion. Based on quality assessment, the studies were stratified into 6 categories: unknown, fair, average, good, better, and best. A study was categorized as "unknown" if the type of study information was left blank during data extraction or the study did not fit into 1 of the following categories: best (randomized controlled trial, double blind), better (prospective study with concurrent

Table 1 Selec	Table 1 Selection Criteria Regarding Papers on Single-Tooth Implants							
Step	Inclusion criteria	Exclusion criteria						
First selection	Single-tooth implants reported Clinical study Follow-up study	Nonclinical study Case report Description of surgical techniques						
Second selection	 Paper in English Follow-up of 1 year Endpoint shown as failure or survival No. of patients stated Type of implant system stated Sample size ≥ 10 	 One of the inclusion criteria is not met Studies exclusively dealing with overdentures, removable partial dentures, smoking, microbiological comparisons, marginal tissue reactions, barrier membranes and medically compromised patients 						

Table 2 Selecti	Table 2 Selection Criteria Regarding Papers on Restored Root Canal-Treated Teeth							
Step	Inclusion criteria	Exclusion criteria						
First selection	Root canal treatment reported Clinical study Follow-up study	Nonclinical study Case report Description of surgical techniques						
Second selection	 Paper in English Follow-up of 1 year Type of coronal restoration stated Endpoint shown as extraction or survival No. of patients stated Percentage of teeth that survived could be calculated Sample size ≥10 	 One of the inclusion criteria is not met Used only radiographic criteria for success and failure No full coronal restoration Exclusively dealt with retreatment or surgical endodontics Survival rate was not reported or could not be calculated 						

controls), good (prospective study with historical controls), average (prospective case study), or fair (retrospective case study).

Outcome Measures and Data Extraction

The main outcome of interest extracted from the studies was survival of the single-tooth implants and restored root canal-treated teeth. Complete failure or loss of a tooth or implant was used as an outcome. All studies that based success exclusively on radiographic findings or criteria other than survival of the implant or tooth were therefore excluded. The selected studies then underwent validity assessment and data extraction separately by 2 reviewers. Any discrepancy in data extraction results was resolved by collectively revisiting the study. During the abstraction process, the data were entered into evidence tables shown in the article by Proskin and associates elsewhere in this issue.

Statistics

The Wilson score method was used to determine a 95% confidence interval for each proportion. All studies that reported cumulative proportion for singletooth implant and restored root canal-treated tooth survival were included in analysis. The overall estimates for single-tooth implant and restored root

Table 3	Survival/Success Criteria for Implants					
Implant survi	val	Implant success				
Implant in pla Absence of m mobility could Absence of pa Absence of in	obility (if be measured) ain	All implant survival criteria met Less than 50% bone loss				

canal-treated teeth were calculated using the values for last-reported survival. In addition, meta-analysis was also performed at the timepoints of 12, 24, 36, 48, 60, and 72 months. A hypothesis test for the difference between 2 treatments can be performed for 2 individual studies that contained both treatment groups. In this meta-analysis only 1 study contained both treatment groups; therefore, this analysis was not performed. Detailed description on statistical treatment performed in this systematic review can be found in the article by Proskin and colleagues elsewhere in this supplemental issue.

Author	Year	Type of study	n	Recall (mo)	Survival (%
Andersson ⁶	1995	Prospective	38	36	100
Andersson ⁷	1998	Prospective	65	60	98.5
Andersson ⁸	1998	Prospective	38	60	94.4
Becker ⁹	1995	Retrospective	23	24	95.7
Becker ¹⁰	1998	Clinical trial	134	96	93.3
Becker ¹¹	1999	Prospective	282	72	89.5
Bianco ¹²	2000	Retrospective	252	96	95.9
Brocard ¹³	2000	Prospective	1022	84	92.2
Cordioli ¹⁴	1994	Retrospective	67	60	95.4
Cosci ¹⁵	1997	Retrospective	423	84	99.53
Deporter ¹⁶	1998	Retrospective	20	24	100
Dhanrajani ¹⁷	2005	Retrospective	11	72	96.0
Doyle ¹⁸	2006	Retrospective	96	12	93.9
Ekfeldt ¹⁹	1994	Retrospective	93	55	-
Engquist ²⁰	1995	Retrospective	82	36	97.6
Gibbard ²¹	2002	Prospective	30	70	96.66
Gomez-Roman ²²	1997	Case study	696	54	96.0
Gomez-Roman ²³	2001	Retrospective	124	60	97.0
Haas ²⁴	2002	Retrospective	76	120	93.0
Henry ²⁵	1996	Prospective	107	60	98.3
Jemt ²⁶	1993	Retrospective	70	36	98.5
Johnson ²⁷	2000	Prospective	59	36	98.3
Kemppainen ²⁸	1997	Clinical trial	102	12	99.0
Laney ²⁹	1994	Prospective	95	36	97.2
Ledermann ³⁰	1993	Prospective	42	36	0.0
Levine ³¹	1997	Retrospective	174	40	95.5
Levine ³²	2002	Retrospective	675	78	99.1
Valevez ³³	1996	Retrospective	97	60	97.6
McMillan ³⁴	1990	Retrospective	76	60	97.0
Morris ³⁵	2001		351	48	95.2
Nentwig ³⁶		Prospective	943		
Norton ³⁷	2004	Prospective	943	144	98.7
Orenstein ³⁸	2001	Retrospective		84	100
	2000	Prospective	247	36	97.3
Palmer ³⁹	2000	Retrospective	15	36	100
Pecora ⁴⁰	1996	Retrospective	32	16	96.8
Polizzi ⁴¹	1999	Case study	30	84	93.3
Priest ⁴²	1999	Retrospective	119	120	97.5
Rodriguez ⁴³	2000	Prospective	2900	36	98.1
Rosenquist ⁴⁴	1996	Retrospective	109	35	93.6
Scheller ⁴⁵	1998	Prospective	99	60	95.95
Schmitt ⁴⁶	1993	Retrospective	40	72	100
Schropp ⁴⁷	2005	Prospective	23	24	91.0
			23	24	96.0
Schwartz-Arad ⁴⁸	1999	Retrospective	78	60	92.3
Schwartz-Arad ⁴⁹	2000	Retrospective	56	96	89.0
Simon ⁵⁰	2003	Retrospective	126	10	96.0
Smith ⁵¹	1992	Retrospective	313	54	94.25
Taylor ⁵²	2004	Retrospective	39	60	97.4
Thilander ⁵³	1999	Retrospective	15	96	100
Tolman ⁵⁴	1991	Case study	303	60	99.34
Vehemente ⁵⁵	2002	Retrospective	677	60	90.20
Vermylen ⁵⁶	2003	Retrospective	43	84	100
Vigolo ⁵⁷	2000	Retrospective	52	60	94.2
Watson ⁵⁸	1999	Prospective	33	48	100
Wennstrom ⁵⁹	2005	Prospective	45	60	97.7
Zinsli ⁶⁰	2005	Retrospective	45 298	72	97.7 94.1

Table 5 Survival Rate of Root Canal Treatment Followed by Coronal Restoration								
Author	Year	Type of study	n	Recall (mo)	Survival (%)			
Alley ⁹⁰	2004	Retrospective	297	60	94.6			
Aquilino ⁹¹	2002	Retrospective	157	120	89.0			
Bergman ⁹²	1989	Retrospective	96	72	96.876			
Dammaschke ⁹³	2003	Retrospective	190	120	92.2			
Doyle ¹⁸	2006	Retrospective	196	120	93.9			
Hatzikyriakos ⁹⁴	1992	Retrospective	154	36	95.45			
Lazarski ⁹⁵	2001	Retrospective	19,817	72	97.34			
Linde ⁹⁶	1984	Retrospective	51	120	81.2			
Lynch ⁹⁷	2004	Retrospective	48	60	91.9			
Mannocci ⁹⁸	2002	Retrospective	117	36	100			
Mentink ⁹⁹	1993	Retrospective	516	58	98.26			
Sorensen ¹⁰⁰	1985	Retrospective	1,273	300	97.55			
Tilashalski ¹⁰¹	2004	Retrospective	59	48	88.0			

RESULTS

Studies were most commonly excluded because they did not provide sufficient data to calculate the survival rate of restored root canal-treated teeth. Fiftyfive studies met the inclusion criteria for implants, 13 for the restored endodontically treated teeth; 1 included study contained both treatment groups. Flowcharts for study selection progression are shown in Figs 1 and 2. The majority of articles selected were published in 1990 or later (Fig 3). The quality assessment results as shown in Fig 4 indicate that the majority of the articles fell into "fair" category; only a few were rated as "better." The kappa value for agreement between the 2 reviewers in evaluation of the implant studies was 0.866; for endodontic studies, a slightly higher value of 0.893 was obtained.

Table 4 provides an overview of studies dealing with single-tooth implants. The number of subjects in each study arm ranged from 99 to 1,007, and outcome results were provided at multiple time periods ranging from 12 to 144 months. The list contains 2 clinical trials, 3 case studies, 18 prospective and 40 retrospective studies. In 1 study both single-tooth implants and restored root canal-treated teeth were studied.

Table 5 provides an overview of studies dealing with restored root canal-treated teeth. Most of the endodontic studies were retrospective in nature, and no clinical trials were present. The timepoints of outcome assessment were generally single and ranged from 36 to 300 months. Number of subjects in each arm of the studies ranged from 48 to 19,817. The median follow-up period for single-tooth implant studies was 5 years; for restored root canal-treated teeth, it was 7.8 years.

The forest plots for the meta-analysis of implant and endodontic studies at different time periods are shown in Figs 5 to 11. These figures also stratify studies according to quality assessment. The pooled estimates based on all the studies are represented by the vertical gray lines, and the 95% confidence intervals for the pooled estimate are represented by the gray diamonds. The confidence intervals for proportion estimates for different time periods for implant and endodontic studies are presented in Table 6. The 95% confidence intervals for the pooled estimate for the single-tooth implants and restored endodontically treated teeth can be found overlapping in forest plots for all time periods. This indicated that there was no difference in the survival rates between the 2 treatment modalities.

DISCUSSION

This review was undertaken to attempt to determine what the differences in outcome are between restored endodontically treated teeth compared to single-tooth implants with restorations.

The results of this systematic review indicated that there is no difference in the survival outcome between these 2 treatment modalities. Therefore the decision to treat a compromised tooth endodontically or replace it with an implant must be based on factors other than treatment outcome. These results are similar to a recent study that evaluated the survival rate of single-tooth implants and restored endodontically treated teeth in the same setting.¹⁶ According to this study restored endodontically treated teeth and single-tooth implant restorations

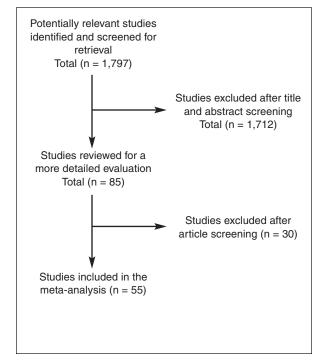


Fig 1 Single-tooth implant study selection progression.

Fig 3 Article distribution by year.

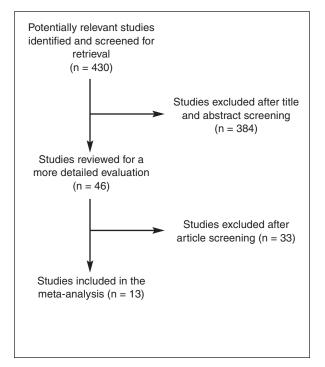
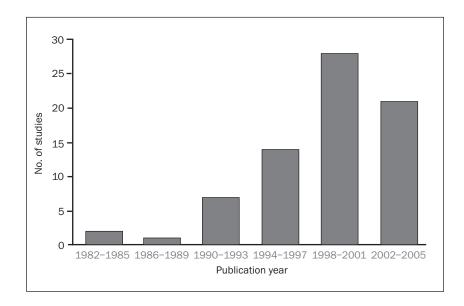


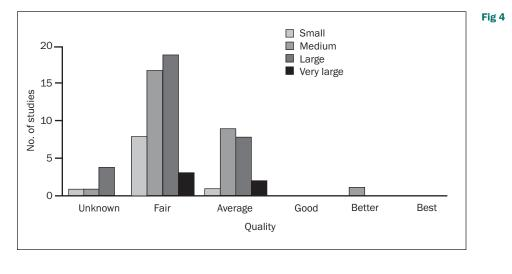
Fig 2 Root canal treatment study selection progression.

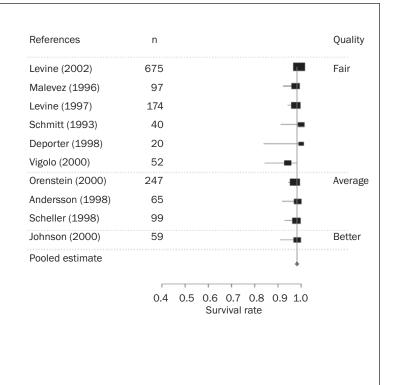


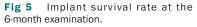
have similar failure rates, although the implant group had a longer average time in function and a higher incidence of postoperative complications that required treatment.

The term endodontically treated teeth encompasses a broad range of treatment categories that are associated with different treatment outcomes. As judged by radiographic criteria, the success rate of endodontically treated teeth without apical periodontitis (periapical radiolucency) is higher than

teeth with apical periodontitis. Furthermore, the retreatment of a failing root canal treatment has been associated with the lowest success rate.¹¹⁰ Ideally the outcome of each of these categories (initial treatment without apical periodontitis, initial treatment with apical periodontitis, nonsurgical and surgical retreatment of failing root canal treatment) needs to be individually compared to implants. However, at present the survival rates of these categories of endodontic therapy with coronal restorations are







Quality and size of studies.

not available in literature. The endodontic studies included in this systematic review did not specify the type of endodontic treatment performed on the teeth prior to their restoration, and it is not known whether these studies represented a broad range of endodontic therapies. The terms *endodontically* or *root canal-treated teeth* are used interchangeably in this review and represent teeth that received nonsurgical root canal treatment.

Similarly, the term *dental implant* embodies a number of different types of implants. Only single-

tooth implants were analyzed in this review so that the data for the 2 groups would be comparable. The data included in this review were derived from studies dealing with single dental implants only as well as from some larger studies in which single dental implants constituted 1 of the study arms. Although this approach has its limitations, it was believed that evaluating and consolidating all available data would result in more meaningful conclusions.

A systematic review requires that the authors restrict themselves to information that is comparable

Fig 6 Implant/tooth survival rate at the 12-month examination.

	References	n		Quality
	Gomez-Roman (1997)	696		Unknown
	Kemppainen (1997)	102		_
	Schwartz-Arad (1999)	78		
	Gomez-Roman (2001)	124		-
	Levine (2002)	675		
	Bianco (2000)	252		- F
	Malevez (1996)	97		
	Schmitt (1993)	40		
	Zinsli (2004)	298		
	Deporter (1998)	20	_	
	Vigolo (2000)	52	_	
	Vehemente (2002)	677		
	Palmer (2000)	15		
	Priest (1999)	119		-
	Taylor (2004)	39	-	
Implant	Becker (1995)	23		
dш	Doyle (2006)	96		-
_	Pecora (1996)	32		
	Wennstrom (2005)	45		Average
	Becker (1999)	282		
	Morris (2001)	251		10
	Scheller (1998)	99		
	Watson (1999)	33	-	
	Andersson (1998)	38		
	Orenstein (2000)	247 65		10
	Andersson (1998)	107		
	Henry (1996) Becker (1998)	134		
	Laney (1994)	134 95		
	Andersson (1995)	19	_	
	Andersson (1995)	19		
	Brocard (2000)	1,022		
	Johnson (2000)	59		Better
	Pooled estimate			I
				Ť
~	Mannocci (2002)	117		- Fair
Endo	Doyle (2006)	196		-
ш	Pooled estimate			
		0.4	0.5 0.6 0.7 0.8	0.9 1.0
			Survival rate	

between studies. Comparison of endodontically treated teeth and dental implants was confounded by a number of variables. Foremost among these is the fact that widely different criteria were used to measure the success rates of implants and root canal treatment. Despite the presence of comparatively strict criteria,¹³⁵ the success of implants has been primarily judged by their survival and functionality in the mouth. On the other hand, the success of root canal treatment has been traditionally assessed by stringent criteria, including presence or absence of periapical radiolucencies, clinical function, and histopathological evaluation of biopsied tissue. Thus, in contrast to dental implants, a functionally normal root canal-treated tooth will be categorized as failure if periapical radiolucency is associated with it. In essence, the use of lenient success criteria in implant studies may translate to higher success rates, while stringent criteria employed in root canal prognostic studies may lead to lower success rates. Therefore, this systematic review used only those studies that investigated the survival of endodontically treated

	References	n		Quality
	Gomez-Roman (1997)	696		Unknowr
	Schwartz-Arad (1999)	78	-	
	Schwartz-Arad (2000)	56		-
	Levine (2002)	675		
	Bianco (2000)	252		-11
	Malevez (1996)	97		
	Schmitt (1993)	40		
	Zinsli (2004)	298		
	Deporter (1998)	20	-	
	Vigolo (2000)	52		
	Vehemente (2002)	677		
	Priest (1999)	119		-
	Becker (1995)	23		e
	Schropp (2005)	23		Average
	Schropp (2005)	23		i -
-	Wennstrom (2005)	45		
	Becker (1999)	282		-
	Morris (2001)	251		
	Watson (1999)	33		
	Andersson (1998)	38	_	
	Orenstein (2000)	247		-
	Andersson (1998)	65		
	Henry (1996)	107		
	Becker (1998)	134		
	Laney (1994)	95		
	Andersson (1995)	19	-	
	Andersson (1995)	19		
	Brocard (2000)	1,022		
	Scheller (1998)	99		
	Johnson (2000)	59		
	Pooled estimate			•
	Mannocci (2002)	117		- Fair
5	Pooled estimate			J
		 0.4	0.5 0.6 0.7 0.8	0.9 1.0
			Survival rate	

Fig 7 Implant/tooth survival rate at the 24-month examination.

teeth; as a result, a large number of endodontic studies could not be included.

During the last 50 years, many outcome studies have been performed on root canal-treated teeth. Partly because the influence of many concomitant factors, such as coronal restorations and proximal contacts, has not been accounted for, and partly because of dissimilarities in criteria for success and failure, these studies have yielded widely disparate results. The type of restoration provided for root canal-treated teeth is considered a major determinant of its survival. In 1 study, 85% of root canal-treated teeth that were extracted had not been properly restored.¹²⁴ In another study, endodontically treated teeth not restored with crowns after canal obturation were extracted at a rate 6.0 times greater than teeth crowned after obturation.⁹¹ In a study by Sorensen and Martinoff,¹⁰⁰ the greatest failure proportion (24.2%) was reported for root canal-treated teeth without crowns. Therefore, **Fig 8** Implant/tooth survival rate at the 36-month examination.

	References	n					Quality
	Polizzi (1999)	30					Unknown
	Schwartz-Arad (1999)	78					Fair
	Schwartz-Arad (2000)	56					
	Levine (2002)	675					
	Bianco (2000)	252				-8	
	Malevez (1996)	97				_ _	
	Schmitt (1993)	40					
	Zinsli (2004)	298					
	Vigolo (2000)	52					
	Jemt (1993)	70					
	Engquist (1995)	82					
	Vehemente (2002)	677					
	Palmer (2000)	15			_		
	Priest (1999)	119				\vdash	
Ļ	Taylor (2004)	39					
Implant	Levine (1997)	174				-#	
dш	Wennstrom (2005)	45					Average
_	Becker (1999)	282					
	Morris (2001)	251				-#	
	Watson (1999)	33					
	Andersson (1998)	38			-		
	Orenstein (2000)	247					
	Ledermann (1993)	42					
	Andersson (1998)	65					
	Henry (1996)	107					
	Rodriguez (2000)	2,900					
	Becker (1998)	134					
	Laney (1994)	95					
	Andersson (1995)	19			-		
	Andersson (1995)	19			-		
	Brocard (2000)	1,022					
	Scheller (1998)	99					
	Johnson (2000)	59					Better
	Pooled estimate					\$	
Endo	Mannocci (2002)	117					Fair
Ц	Hatzikyriakos (1992)	154					
	Pooled estimate					-	
		_					
		0.4	۱ 0.5	0.6 0	ا 7 0.8.	0.9 1.0	
		0.4	0.0		al rate	0.0 1.0	

to conduct a valid comparison, in the present reviews, prosthetically restored implants were compared with prosthetically restored endodontically treated teeth. Only a few studies were identified that included a study arm containing restored endodontically treated teeth and survival data, which led to further exclusion of a number of endodontic studies.

Both the implant and endodontic studies included in this systematic review were conducted using material from previous decades and therefore reflect the treatment approaches prevalent at that time. Recently there have been tremendous improvements in both implant dentistry and endodontic techniques and materials. In technological terms, "modern" endodontics can be considered as advanced as implant dentistry. It is difficult to assess the extent to which these improvements (eg, the increasing use of nickel-titanium rotary instruments, electronic apex locators, surgical operating microscopes and newer materials for endodontics, new

	References	n						Quality
	Polizzi (1999)	30				-		Unknowr
	Gomez-Roman (1997)	696						
	Schwartz-Arad (1999)	78					-	Fair
	Schwartz-Arad (2000)	56					-	
	Levine (2002)	675						
	Bianco (2000)	252					-	
	Malevez (1996)	97						
	Schmitt (1993)	40						
	Zinsli (2004)	298						
	Vigolo (2000)	52						
	Vehemente (2002)	677				ł		
a	Priest (1999)	119				—		
Implant	Norton (2001)	14						
	Smith (1992)	313					-	
	Wennstrom (2005)	45				-		Average
	Becker (1999)	282				-	┣│	
	Morris (2001)	251						
	Watson (1999)	33						
	Andersson (1998)	38						
	Andersson (1998)	65					-+•	
	Henry (1996)	107					-	
	Becker (1998)	134				-		
	Brocard (2000)	1,022						
	Scheller (1998)	99					-ŧ	
	Pooled estimate						Ļ	
2	Tilashalski (2004)	59	•••••			n		Fair
Ellao	Pooled estimate					Ī	_	
			0.4	0.5	0.6 0.7 Survival		9 1.0)

Fig 9 Implant/tooth survival rate at the 48-month examination.

implant materials, implant surface modifications, new implant-abutment interfaces) would affect the survival and/or success rates of root canal-treated teeth compared with single-tooth implants.

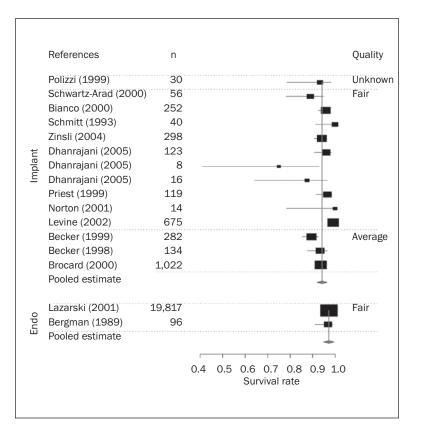
One should apply the results of the studies evaluated in this review to clinical practice with caution because the patients, study conditions, and practitioners were not always representative of the clinical population at large. A number of studies included in the endodontic literature were conducted on patients treated by dental students.^{91–93,97,99} It is realized that the studies may reflect a certain degree of publication bias (the greater likelihood of the publication of positive findings in comparison to the publication of negative findings). Publication bias is more likely to exist when a particular brand of implant is being studied. Root canal treatment and the restoration of a tooth are mostly generic in nature and ^{16,90–101} are less likely to suffer from publication bias.

Although it is possible to identify studies that deal exclusively with single-tooth implants, the majority of endodontic studies do not analyze or specify the type of coronal restoration. Single-tooth implants are usually placed to replace individualized missing teeth and are more likely to be adjacent to natural teeth. Conversely, endodontically treated teeth are less likely to be supported by adjacent dentition. Indeed, endodontic studies usually do not distinguish **Fig 10** Implant/tooth survival rate at the 60-month examination.

	References	n								Quality
	Tolman (1991)	303								Unknown
	Polizzi (1999)	30								
	Cordioli (1994)	67							▋	Fair
	Schwartz-Arad (1999)	78						_	Ţ	
	McMillan (1998)	76						_		
	Hass (2002)	76							H.	
	Gomez-Roman (2001)	124						_		
	Schwartz-Arad (2000)	56						-	-	
	Levine (2002)	675								
	Bianco (2000)	252						-	ŧ.	
	Malevez (1996)	97						-		
ц	Schmitt (1993)	40						_	┼∎	
mplant	Zinsli (2004)	298								
Ш	Vigolo (2000)	52						_	-	
	Vehemente (2002)	677								
	Priest (1999)	119						-		
	Taylor (2004)	39							₽.	
	Norton (2001)	14								
	Wennstrom (2005)	45							-	Average
	Becker (1999)	282								
	Scheller (1998)	99							•	
	Andersson (1998)	38						_	┼■	
	Andersson (1998)	65						-		
	Henry (1996)	107						_		
	Becker (1998)	134						-	H	
	Brocard (2000)	1,022								
	Pooled estimate								Ļ	
	Alley (2004)	297								Fair
p	Aquilino (2002)	157								
Endo	Lynch (2004)	48					_	_		
	Pooled estimate				• • • • • • • •					
								4		
			[Ι						
			0.4 0	0.5	0.6 Sur	0.7 vival i	0.8 rate	0.9	1.0)

between teeth serving as single crowns or abutments. A review of the literature reveals that root canal-treated teeth that serve as abutments or are not supported by adjacent dentition have a poorer prognosis.¹⁰⁴ Despite these differences, no significant differences in the survival rate of these 2 treatment modalities were found in the present review.

There are important limitations for the observations of this systematic review. A systematic review requires the studies whose data are pooled to be similar in nature. To achieve this similarity, only survival data of root canal-treated teeth were used, rather than the traditionally used success criteria based on radiographic and clinical interpretation. As stated earlier, this led to exclusion of many studies because they did not provide sufficient data to compute survival rates of restored root canal-treated teeth. Conversely, few studies were found that identified the type of coronal restoration but failed to use survival criteria for outcome assessment. The results of this review might have been different if these data had been available. Implant-tooth survival rates at some of the time periods are represented by only 1 or 2 studies dealing with restored endodontically treated teeth (Figs 5 to 11). The relatively small number of included studies related to restored endodontically treated teeth might have influenced the result of this analysis.



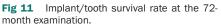


Table 6 F Intervals							
Month/ treatment	Proportion estimate	Confidence interval					
6 Implant Endodontic	0.982	0.975-0.989 —					
12 Implant Endodontic	0.975 0.969	0.965-0.985 0.905-1.000					
24 Implant Endodontic	0.962 1.000	0.950-0.974 0.968-1.000					
36 Implant Endodontic	0.957 0.977	0.944-0.970 0.926-1.000					
48 Implant Endodontic	0.955 0.880	0.939-0.971 0.773-0.940					
60 Implant Endodontic	0.958 0.941	0.944-0.972 0.919-0.963					
72 Implant Endodontic	0.942 0.972	0.920-0.964 0.948-0.996					
Last exam Implant Endodontic	0.960 0.940	0.952-0.968 0.914-0.966					

The results of a systematic review are largely influenced by the quality of the individual studies. Given the high prevalence of pulpal disease and the frequency of intervention, it is of special interest to examine the results of high-guality studies whose purpose is to compare the survival of single-tooth implants versus root canal treatment followed by crown placement. Randomized controlled trials, which are considered the gold standard, have important methodologic advantages over observational studies for addressing this guestion. However, such trials comparing single-tooth implants and restored root canal-treated teeth are not available, and some might find them unethical. Only 1 observational study could be found that compared single-tooth implants and root canal treatment in the same setting. As a result, the majority of studies included in this review were found to be of "fair" quality (Fig 4). A comparison of the quality of studies between 2 treatment groups is shown in Fig 12. The guality of the studies in the single-tooth implant group was superior to the quality of those in the restored root canal-treated group. The final interpretation of the effect this factor will have on conclusions is left to the individual reader.

Systematic reviews inevitably include studies that are somewhat heterogeneous. In this review, a cer-

Fig 12 Last reported implant/tooth survival rate.

Kemppainen (1997) 102 12 Unknown Gomez-Roman (1997) 686 54 Toiman (1993) 43 84 Polizzi (1994) 30 66 Polizzi (1994) 30 84 Simon (2003) 126 12 Polizzi (1996) 32 16 Decora (1997) 17 40 Bepoter (1998) 10 35 Patter (1997) 17 40 Levine (1997) 17 40 Smith (1992) 33 55 Cordiol (1994) 67 60 Gomez-Roman (2001) 124 60 Cosci (1997) 120 76 Thairajari (2005) 87 72 Dhanrajani (2005) 78 72		References	n	Timepoint (mo)	Quality
Gomez-Roman (1997) 696 54 Tolman (1991) 303 60 Vermylen (2003) 43 84 Polizzi (1996) 32 16 Deporter (1998) 20 24 Pecora (1995) 23 24 Rosenquist (1996) 92 21 Enguist (1995) 23 24 Rosenquist (1995) 23 24 Enguist (1995) 23 24 Enguist (1995) 23 24 Enguist (1995) 23 36 Palmer (2000) 15 36 Levine (1997) 17 40 Schwatz-Arad (1999) 78 60 Gomez-Roman (2001) 124 60 Gomez-Roman (2001) 124 60 Gomez-Roman (2001) 124 60 Gomez-Roman (2002) 677 60 Vieloi (2004) 298 72 Zinstli (2004) 288 72 Cordioli (1997) 423 84 Theilander (1999) 13 354 Enduist (1996) 51 67 72 Cosci (1997) 423 84 Thilander (1999) 123 72 Dhanrajani (2005) 16 72 Cosci (1997) 423 84 Thilander (1999) 19 36 Bianco (2000) 252 96 Hass (2002) 76 120 Priest (1097) 423 84 Rodriguez (2004) 288 72 Cosci (1997) 423 84 Norton (2001) 44 84 Thilander (1999) 19 36 Bianco (2000) 247 36 Corenstein (2000) 252 96 Henry (1998) 33 48 Wetnstrom (2005) 45 60 Henry (1998) 134 96 Andersson (1998) 134 96 Henry (1998) 134 140 Henry (1998) 134 140 Henry (1998) 134 9		Kemppainen (1997)	102	12	- Unknown
Vermylen (2003) 43 84 Polizzi (1996) 32 16 Pecora (1996) 32 16 Pecora (1995) 23 24 Rosenouis (1996) 199 35 Hent (1993) 70 36 Enguist (1995) 82 36 Palmer (2000) 15 36 Levine (1997) 17 40 Schwatz Arad (1999) 76 60 Gomez Roman (2001) 124 60 Medwillan (1988) 76 60 Gomez Roman (2001) 124 60 Medwillan (1988) 76 60 Gomez Roman (2001) 124 60 Medwillan (1998) 76 60 Gomez Roman (2001) 124 72 Talylor (2004) 39 60 Schwatz Arad (1999) 15 96 Dhanrajani (2005) 16 72 Dhanrajani (2005) 16 72 Dhanrajani (2005) 16 72 Dhanrajani (2005) 16 72 Dhanrajani (2005) 173 72 Hass (2004) 298 72 Levine (1997) 423 84 Norton (2001) 124 84 Thilander (1999) 15 96 Blanco (2000) 252 96 Hass (2002) 276 120 Priest (1997) 423 24 Schwatz Arad (2009) 13 24 Schwatz Arad (2009) 13 24 Schwatz Arad (2009) 13 3 72 Dhanrajani (2005) 16 72 Dhanrajani (2005) 16 72 Dhanrajani (2005) 13 72 Hass (2002) 76 120 Priest (1997) 423 84 Norton (2001) 247 36 Rod Tjuez (2000) 252 96 Blanco (2001) 253 24 Schropp (2005) 23 24 Schropp (2005		Gomez-Roman (1997)			
Polizi (1999) Simon (2003) Doyle (2006) Pecora (1998) Becker (1998) Becker (1995) Becker (1995) Becker (1995) Palmer (2000) Smith (1994) Smith (1992) Smith (1994) Smith (1995) Smith (2005) 23 24 Schropp (2005) 24 Schropp (2005) 25 25 25 25 25 25 25 25 25 25					
Deyle (2006) 96 12 Pecora (1998) 20 24 Becker (1995) 23 24 Rosenguist (1995) 23 24 Pathewer (2000) 15 36 Lewine (1997) 17 40 Lewine (1997) 17 40 Smith (1992) 313 54 Erkfeldt (1994) 93 55 Cordiol (1994) 93 55 Cordiol (1994) 67 60 Gomez-Roman (2001) 124 60 Maklewer (1996) 77 60 Maklewer (1996) 77 60 Maklewer (1996) 72 Morton (2000) 52 60 Vehemete (2002) 677 60 Dhanrajani (2005) 123 72 Dhanrajani (2005) 16 72 Cosci (1997) 74 23 84 Morton (2001) 248 72 Dhanrajani (2005) 16 72 Cosci (1997) 74 23 84 Morton (2001) 242 96 Bianco (2000) 252 96 Bianco (2000) 247 36 Ledermann (1993) 42 36 Rodriguez (2000) 247 36 Ledermann (1993) 19 36 Andersson (1993) 19 36 Andersson (1993) 19 36 Andersson (1993) 33 48 Watson (1999) 33 48 Watson (1993) 42 Do Rodriguez (2000) 1.022 84 Becker (1998) 99 60 Andersson (1998) 65 60 Henry (12003) 516 58 Andersson (1998) 38 60 Andersson (1998) 38 60 Andersson (1998) 38 Andersson (1998) 39 Bocard (2000) 1.022 84 Becker (1998) 99 Bocard (2000) 1.02 Andersson (1998) 51 Bocard (2000) 1.02 Andersson (1998) 51 Bocard (2000) 1.02 Bocard (2000) 1.02					
Pectora (1996) 32 16 Deporter (1995) 23 24 Rosenquist (1996) 109 35 Enguist (1996) 109 35 Enguist (1996) 109 35 Enguist (1997) 17 40 Swith (1992) 313 54 Etkieldt (1994) 67 60 Gomez-Roman (2001) 124 72 Zinsil (2004) 39 60 Schwaltz-Arad (1998) 87 Cosci (1997) 423 84 Norton (2001) 14 84 Norton (2001) 14 84 Norton (2001) 14 84 Norton (2000) 252 96 Hass (2002) 76 120 Priest (1999) 15 96 Schwaltz-Arad (2000) 56 96 Bianco (2000) 247 36 Laderman (1995) 19 36 Andersson (1995) 19 36 Andersson (1995) 19 36 Andersson (1995) 19 36 Andersson (1998) 88 60 Andersson (1998) 88 60 Andersson (1998) 98 60 Andersson (1998) 19 36 Andersson (1988) 9 60 Andersson (1988) 9 60 Andersson (1985) 51 120 Denomachle (2002) 157 120 Auguilino (2002) 157 120		Simon (2003)			Fair
Deporter (1996) 20 24 Becker (1995) 23 24 Rosenquist (1995) 82 36 Palmer (2000) 15 36 Palmer (2000) 15 36 Levine (1997) 17 40 Sthwatz-krad (1994) 93 55 Schwatz-krad (1994) 97 60 Schwatz-krad (1994) 76 60 Gomez-Roman (2001) 124 60 Malevez (1996) 97 60 Schwatz-Krad (1993) 40 72 Zinsil (2004) 298 72 Dhanrajani (2005) 16 72 Dhanrajani (2005) 16 72 Dhanrajani (2005) 16 72 Dhanrajani (2005) 23 24 Norton (2001) 76 120 Hass (2002) 76 120 Priest (1999) 119 120 Schropp (2005) 23 24 Norton (2000) 24 36 Schropp (2005) 23 24 Schropp (2005)					
Becker (1995) 23 24 Rosenquist (1996) 109 35 Enguist (1995) 22 36 Palmer (2000) 15 36 Levine (1997) 17 40 Smith (1992) 313 54 Erkeldt (1994) 67 60 Cordioli (1994) 67 60 Schwartz-Arad (1999) 78 60 MedWillan (1998) 76 60 Gomez-Roman (2001) 124 60 Malevez (1996) 52 60 Vigolo (2000) 52 60 Vigolo (2004) 39 60 Schwartz (1995) 123 72 Dhanrajani (2005) 123 72 Dhanrajani (2005) 123 72 Dhanrajani (2005) 16 72 Levine (1997) 1423 84 Norton (2001) 14 84 Thilander (1999) 15 96 Bianco (2000) 252 96 Hass (2002) 76 120 Priest (1995) 19 36 Andersson (1998) 88 60 Andersson (1998) 88 60 Andersson (1998) 19 36 Andersson (1998) 32 72 Brocard (2000) 1.222 84 Brocard (2000) 1.224 Brocard (2000) 1.225 84 Brocard (2000) 1.205 Andley (2004) 48 60 Henry (1998) 516 58 Alley (2004) 99 72 Dammaschke (2003) 90 120 Aquilino (2002) 157 120 Unde (1984) 55 1120 Dammaschke (2003) 190 120 Aquilino (2002) 157 120 Unde (1984) 55 120 Dammaschke (2003) 90 120 Aquilino (2002) 157 120 Unde (2004) 48 60 Dammaschke (2003) 190 120 Aquilino (2002) 157 120 Dammaschke (2003) 190 120 Aquilino (2002) 157 120 Dammaschke (2003) 190 120 Aquilino (2002) 157 120 Dammaschke (200					
Jent (1993) 70 36 Enguist (1995) 82 36 Paimer (2000) 15 36 Levine (1997) 17 40 Schwatz-Arad (1994) 93 55 Cordiol (1994) 67 60 Schwatz-Arad (1999) 78 60 McMilan (1998) 76 60 Gomez-Roman (2001) 124 60 Malevez (1996) 97 60 Vigolo (2000) 52 60 Vehemente (2002) 675 78 Dhanrajani (2005) 8 72 Dhanrajani (2005) 18 72 Cosci (1997) 143 84 Norton (2001) 14 84 Thiander (1999) 15 96 Bianco (2000) 252 96 Hass (2002) 76 120 Priest (1993) 12 120 Priest (1993) 12 120 Priest (1993) 12 24 Andersson (1995) 19 36 Andersson (1999) 14		Becker (1995)			
Paimer (2000) 15 36 Levine (1997) 17 40 Smith (1992) 313 54 Ektelict (1994) 93 55 Cordiol (1994) 978 60 McMillian (1998) 76 60 Gomez-Roman (2001) 124 60 Malevez (1996) 97 60 Vigolo (2000) 52 60 Vehemente (2002) 677 60 Daharajani (2005) 18 72 Dhanrajani (2005) 19 96 Schwartz-Arad (2000) 56 96 Bianco (2000) 252 96 Hass (2002) 76 120 Priest (1999) 119 120 Schropp (2005) 23 24 Orenstein (2000) 252 96 Hass (2002) 76 120 Priest (1999) 19 36 Andersson (1995) 19 36 Andersson (1998) 33 48 Wetnostrom (2001) 251 48 Watson (1999) 33 48 Wetnostrom (2002) 45 60 Henry (1998) 99 60 Andersson (1998) 38 40 Andersson (1998) 38 40 Andersson (1998) 38 40 Andersson (1998) 33 48 Wetnostrom (2002) 45 60 Henry (1998) 99 60 Andersson (1998) 33 48 Wetnostrom (2002) 45 7 Becker (1998) 99 60 Andersson (1998) 33 48 Wetnostrom (2002) 45 7 Becker (1998) 99 60 Andersson (1998) 33 48 Wetnostrom (2002) 45 7 Becker (1998) 99 60 Andersson (1998) 33 48 Wetnostrom (2002) 45 7 Becker (1998) 19 36 Andersson (1998) 34 80 Andersson (1998) 35 6 Becker (1998) 99 67 Andersson (1998) 59 19 Becker (1998) 99 72 Becker (1998) 99 72 Becker (1998) 19 10 Becker (1998) 19 120 Andersson (1995) 19 36 Andersson (1998) 51 120 Dovie (2006) 96 12 Mentik (1993) 516 58 Mentik (1993					
Levine (1997) 17 40 Smith (1992) 313 54 Ektelott (1994) 93 55 Cordiol (1994) 67 60 McMillan (1998) 78 60 McMillan (1998) 76 60 Malevez (1996) 97 60 Malevez (1996) 97 60 Venemente (2002) 677 60 Taylor (2004) 298 72 Levine (2004) 298 72 Dhanrajani (2005) 16 72 Dhanrajani (2005) 16 72 Dhanrajani (2005) 16 72 Dhanrajani (2005) 76 96 Bianco (2000) 252 96 Hass (2002) 76 120 Priest (1997) 423 84 Norton (2001) 14 84 Thilander (1999) 115 96 Bianco (2000) 252 96 Hass (2002) 76 120 Priest (1999) 119 120 Schropp (2005) 23 24 Orenstein (2000) 252 96 Hass (2000) 252 96 Hass (2000) 253 64 Andersson (1995) 19 36 Andersson (1995) 19 36 Andersson (1998) 33 48 Wetnostrom (2001) 125 148 Watson (1999) 33 48 Wetnostrom (2002) 47 60 Laevine (2004) 295 36 Andersson (1998) 38 40 Andersson (1998) 33 48 Wetnostrom (2005) 45 60 Andersson (1998) 33 48 Wetnostrom (2002) 47 76 Laevine (2004) 291 48 Morris (2001) 251 48 Morris (2001) 251 48 Morris (2001) 251 48 Morris (2001) 251 48 Wetnostrom (2005) 45 60 Andersson (1998) 38 40 Andersson (1998) 38 48 Wetnostrom (2002) 47 Becker (1998) 39 60 Andersson (1998) 38 Conde estimate Doyle (2006) 96 12 Marnocci (2000) 1022 84 Becker (1998) 34 48 Metnik (1993) 516 58 Metnik (1993) 59 67 Metni					- F .
Smith (1992) 313 54 Ekkeldt (1994) 97 Cordioli (1994) 97 Schwatz Arad (1999) 78 Gomez-Roman (2001) 124 60 Malevez (1996) 97 Kelmente (2002) 677 Taylor (2004) 298 Schmitt (1993) 40 Yebenemete (2002) 677 Taylor (2004) 298 Schmitt (1993) 40 Taylor (2004) 298 Schmitt (1993) 40 Taylor (2005) 16 Taylor (2005) 16 Taylor (2002) 675 Cosci (1997) 423 Schmitt (2005) 16 Taylor (2000) 252 Schropp (2005) 23 24 Schropp (2005) 24 25 Schropp (2005) 23 24 Schropp (2005) 24 26 Edetermann (1995) 19 36 Andersson (1995) 19 36 Andersson (1995) 19 36 Andersson (1998) 38 60 Andersson (1998) 35 60 Andersson (1998) 55 60 Andersson (1998) 55		Palmer (2000)			
Ekfeldt (1994) 93 55 Cordiol (1994) 67 60 Schwatz-Arad (1999) 78 60 McMillan (1998) 76 60 Weiglo (2000) 52 60 Vehernente (2002) 677 60 Taylor (2004) 39 60 Schmitt (1993) 40 72 Zinsil (2004) 298 72 Dhanrajani (2005) 8 72 Dhanrajani (2005) 16 72 Levine (2002) 675 78 Cosci (1997) 423 84 Norton (2001) 14 84 Thilander (1999) 15 96 Bianco (2000) 252 96 Hass (2002) 71 19 Schwatz-Arad (2000) 56 96 Bianco (2000) 252 96 Hass (2002) 71 19 Schropp (2005) 23 24 Orenstein (2000) 252 96 Hass (2002) 76 120 Priest (1999) 119 120 Schropp (2005) 23 24 Average Schropp (2005) 23 24 Average Schropp (2005) 23 44 Average Schropp (2005) 45 60 Andersson (1995) 19 36 Andersson (1995) 19 36 Andersson (1995) 19 36 Andersson (1998) 38 48 Wetnstrom (2003) 45 60 Andersson (1998) 33 48 Wetnstrom (2005) 45 60 Andersson (1998) 38 40 Andersson (1998) 33 48 Wetnstrom (2005) 45 60 Henry (1998) 39 60 Andersson (1998) 38 48 Wetnstrom (2005) 45 60 Henry (1998) 39 60 Andersson (1998) 38 40 Andersson (1998) 39 60 Andersson (1998) 38 40 Andersson (1998) 38 40 Andersson (1998) 39 60 Andersson (1998) 34 48 Becker (1998) 39 60 Andersson (1998) 35 6 Becker (1998) 39 60 Andersson (1998) 38 60 Andersson (1998) 38 60 Andersson (1998) 38 40 Andersson (1998) 39 60 Andersson (1998) 35 6 Becker (1998) 39 70 Becker (1998) 35 6 Becker (1998) 39 70 Becker (1998) 39 70		Smith (1992)			- - E
Schwatz-Arad (1999) 78 60 McMillan (1998) 76 60 Malevez (1996) 97 60 Vigolo (2000) 52 60 Vehemente (2002) 677 60 Taylor (2004) 39 60 Schmitt (1993) 40 72 Zinsi (2004) 298 72 Dhanrajani (2005) 16 72 Dhanrajani (2005) 16 72 Dhanrajani (2005) 16 72 Levine (2002) 675 78 Cosci (1997) 423 84 Norton (2001) 14 84 Morton (2001) 14 84 Morton (2001) 14 84 Morton (2000) 252 96 Hass (2002) 76 120 Priest (1999) 119 120 Schropp (2005) 23 24 Orenstein (2000) 247 36 Ledermann (1993) 42 36 Rodriguez (2000) 247 36 Ledermann (1993) 42 36 Andersson (1995) 19 36 Andersson (1998) 33 48 Wennstrom (2001) 251 48 Mortis (2001) 251 48 Mortis (2000) 102 84 Priest (2001) 251 48 Mortis (2000) 102 84 Mortis (2000) 102 84 Mortis (2000) 102 84 Mortis (2000) 102 84 Becker (1998) 33 48 Wennstrom (2005) 45 60 Henry (1996) 107 60 Henry (1996) 107 60 Hecker (1998) 33 48 Wanson (1999) 34 Andersson (1998) 35 Andersson (1998) 51 Borcard (2002) 117 36 Hazikyriakos (1392) 154 36 Tilashaiski (2004) 59 48 Mentiki (1993) 3516 58 Mentiki (1993) 3516 58 Mentiki (1993) 3516 58 Mentiki (1993) 516 120 Dovie (2002) 117 36 Hazikyriakos (1392) 154 36 Tilashaiski (2004) 59 48 Mentiki (1993) 516 58 Mentiki (1993) 516 58 Mentiki (1993) 516 120 Dammaschke (2003) 190 120 Aquilino (2002) 157 120 Aquilino (2002) 157 120 Aquilino (2002) 151 120 Dammaschke (2003) 190 120 Advilino (2002) 151 120 Dammaschke (200		Ekfeldt (1994)			
McMillan (1998) 76 60 Gomez-Roman (2001) 124 60 Wigolo (2000) 52 60 Vehemente (2002) 677 60 Taylor (2004) 39 60 Schmitt (1993) 40 72 Zinsli (2004) 298 72 Dhanrajani (2005) 123 72 Dhanrajani (2005) 18 72 Dhanrajani (2005) 18 72 Levine (2002) 675 78 Cosci (1997) 423 84 Thilander (1999) 15 96 Bianco (2000) 252 96 Bianco (2000) 252 96 Hass (2002) 76 120 Priest (1999) 119 120 Schwartz Arad (2000) 56 96 Hass (2002) 76 120 Priest (1999) 119 120 Schwartz Arad (2000) 52 3 24 Orenstein (2000) 247 36 Ledermann (1995) 19 36 Andersson (1998) 38 60 Andersson (1998) 38 60 Andersson (1998) 38 60 Andersson (1998) 134 96 Morris (2001) 252 84 Becker (1998) 99 60 Andersson (1998) 38 60 Andersson (1998) 38 60 Andersson (1998) 38 60 Andersson (1998) 38 60 Andersson (1998) 34 80 Wenstrom (2005) 45 50 Henry (1996) 107 60 Gibbard (2002) 107 80 Andersson (1998) 134 96 Nnentwig (2004) 59 36 Henry (1996) 107 60 Gibbard (2002) 117 36 Hatzikyriakos (1992) 154 36 Morris (2000) 59 36 Nentwig (2004) 59 48 Mentink (1993) 516 58 Mentink (1994) 51 120				1.1	
Malevez (1996) 97 60 Vigolo (2000) 52 60 Vehemente (2002) 677 60 Taylor (2004) 39 60 Schmitt (1993) 40 72 Zinsli (2004) 298 72 Dhanrajani (2005) 123 72 Dhanrajani (2005) 18 72 Dhanrajani (2005) 16 72 Levine (2002) 675 78 Cosci (1997) 423 84 Norton (2001) 14 84 Thilander (1999) 15 96 Bianco (2000) 252 96 Bianco (2000) 252 96 Hass (2002) 76 120 Priest (1999) 119 120 Schwartz Arad (2000) 56 96 Hass (2002) 76 120 Priest (1999) 119 120 Schwartz Arad (2000) 23 24 Orenstein (2000) 247 36 Ledermann (1993) 42 36 Rodriguez (2000) 2,900 36 Andersson (1995) 19 36 Andersson (1995) 19 36 Andersson (1995) 19 36 Andersson (1998) 38 60 Andersson (1998) 38 60 Andersson (1998) 38 60 Andersson (1998) 38 60 Andersson (1998) 134 96 Nontrom (2005) 45 50 Henry (1996) 107 60 Gibbard (2002) 107 80 Andersson (1998) 134 96 Nontrom (2000) 1022 84 Becker (1998) 134 96 Nontrom (2000) 1022 84 Becker (1998) 134 96 Nentix (2004) 59 36 Andersson (1998) 134 96 Nentix (2004) 59 36 Henry (1996) 107 60 Gibbard (2002) 117 36 Hatzikyriakos (1992) 154 36 Henry (1998) 134 96 Nentix (2004) 59 36 Jafe Andersson (1998) 134 96 Nentix (2004) 59 48 Mentink (1993) 516 58 Mentink (1984) 51 120 Mentink (1984) 51 120 Mentink (1984) 51 120 Mentink			76		- t
Vielolo (2000) 52 60 Vehemente (2002) 677 60 Taylor (2004) 39 60 Schmitt (1993) 40 72 Zinsil (2005) 123 72 Dhanrajani (2005) 16 72 Dhanrajani (2005) 16 72 Levine (2002) 675 72 Cosci (1997) 423 84 Norton (2001) 14 84 Thilander (1999) 15 96 Bianco (2000) 252 96 Hass (2002) 76 120 Priest (1999) 119 120 Schropp (2005) 23 24 Average Schropp (2005) 23 24 Corenstein (2000) 247 36 Ledemann (1993) 42 36 Ledemann (1993) 42 36 Laderson (1995) 19 36 Andersson (1995) 19 36 Andersson (1995) 19 36 Andersson (1998) 38 60 Andersson (1998) 57 60 Becker (1998) 134 96 Becker (1998) 96 72 Brocard (2000) 1.022 84 Becker (1998) 96 72 Dammaschke (2003) 190 120 Aquilino (2002) 157 120 Unde (1984) 51 120 Dammaschke (2003) 190 120 Aquilino (2002) 157 120 Unde (1984) 51 120 Dammaschke (2003) 190 120 Aquilino (2002) 157 120 Unde (1984) 51 120 Dammaschke (2003) 190 120 Aquilino (2002) 157 120 Unde (1984) 51 120 Dammaschke (2003) 190 120 Aquilino (2002) 157 120 Unde (1984) 51 120 Dammaschke (2003) 190 120 Aquilino (2002) 157 120 Unde (1984) 51 120 Dammaschke (2003) 190 120 Aquilino (2002) 157 120 Unde (1984) 51 120 Dammaschke (2003) 190 120 Aquilino (2002) 157					1
Vehemente (2002) 677 60 Taylor (2004) 39 60 Schmitt (1993) 40 72 Zinsii (2004) 298 72 Dhanrajani (2005) 123 72 Dhanrajani (2005) 16 72 Levine (2002) 675 78 Dhanrajani (2001) 14 84 Thilander (1999) 15 96 Schwartz Arad (2000) 56 96 Hass (2000) 252 96 Hass (2000) 252 96 Hass (2002) 76 120 Priest (1999) 119 120 Schropp (2005) 23 24 Orenstein (2000) 247 36 Ledemann (1995) 19 36 Andersson (1998) 48 60 Morris (2001) 251 48 Watson (1999) 33 48 Wennstrom (2005) 45 60 Andersson (1998) 88 60 Andersson (1998) 88 60 Andersson (1998) 83 60 Andersson (1998) 19 36 Andersson (1998) 19 36 Andersson (1998) 83 Reo Andersson (1998) 19 36 Andersson (1998) 19 42 Scheller (1998) 19 70 Becker (1999) 282 72 Brocard (2000) 102 117 36 Henry (1996) 107 60 Henry (2004) 943 144 Johnson (2000) 59 36 Nentwig (2004) 59 48 Mettink (1993) 516 58 Alley (2004) 297 60 Uynch (2004) 48 60 Vinch (2004) 48 60 Vinch (2004) 59 48 Mettink (1983) 516 58 Alley (2004) 297 60 Uynch (2004) 48 60 Vinch (2002) 157 120 Lazarski (2004) 59 48 Mettink (1985) 51 120 Downaschke (2003) 190 120 Aquilino (2002) 157 120 Linde (1985) 51 120 Downaschke (2003) 190 120 Aquilino (2002) 157 120 Linde (1985) 51 120 Downaschke (2003) 190 120 Aquilino (2002) 157 120 Linde (1985) 51 120 Downaschke (2003) 190 120 Aquilino (2002) 157 120 Linde (1985) 51 120 Downaschke (2003) 190 120 Aquilino (2002) 157 120 Linde (1985) 51 120 Downaschke (2003) 190 120 Aquilino (2002) 157 120 Linde (1985) 51 120 Downaschke (2003) 190 120 Aquilino (2002) 157 120 Linde (1985) 51 120 Downaschke (2003) 190 120 Aquilino (2002) 157 120 Linde (1985) 51 120 Downaschke (2003) 190 120 Aquilino (2002) 157 120 L					
Schmitt (1993) 40 72 Zinsli (2004) 298 72 Dhanrajani (2005) 123 72 Dhanrajani (2005) 16 72 Levine (2002) 675 78 Cosci (1997) 423 84 Norton (2001) 14 84 Thilander (1999) 15 96 Schwartz-Arad (2000) 56 96 Hass (2002) 76 120 Priest (1999) 119 120 Schropp (2005) 23 24 Orenstein (2000) 247 36 Ledemann (1993) 42 36 Ledemann (1995) 19 36 Andersson (1998) 33 48 Wennstrom (2005) 45 60 Andersson (1998) 38 60 Andersson (1998) 38 60 Andersson (1998) 39 60 Andersson (1998) 107 60 Henry (1998) 107 60 Becker (1999) 282 72 Brocard (2000) .022 84 Becker (1999) 117 36 Henry (1998) 136 Andersson (1998) 137 Becker (1998) 134 96 Nnentwig (2004) 943 1444 Johnson (2002) 117 36 Henry (1996) 107 60 Henry (1996) 107 60 Jebcker (1998) 134 96 Nnentwig (2004) 297 60 Junk (2002) 157 120 Lazarski (2001) 19.817 72 Bercard (2004) 19.817 72 Bercard (2004) 19.817 72 Bercard (2004) 19.817 72 Bercard (2004) 19.817 72 Dammaschke (2003) 190 120 Aquilino (2002) 157 120 Linde (1984) 51 120 Sorensen (1985) 51 120 Pooled estimate 0,4 0.5 0.6 0.7 0.8 0.9 1.0		Vehemente (2002)	677	60	
Zinsli (2004) 298 72 Dhanrajani (2005) 123 72 Dhanrajani (2005) 16 72 Dhanrajani (2005) 16 72 Debanrajani (2005) 16 72 Debanrajani (2005) 16 72 Debanrajani (2005) 16 72 Debanrajani (2005) 123 84 Norton (2001) 14 84 Thilander (1999) 15 96 Bianco (2000) 252 96 Hass (2002) 76 120 Priest (1999) 119 120 Schropp (2005) 23 24 Average Schropp (2000) 2,900 36 4 Priest (1993) 42 36 4 Andersson (1995) 19 36 4 Andersson (1995) 19 36 4 Andersson (1998) 38 60 4 Andersson (1998) 38 60 4 Andersson (1998) 107 60 4 Brocard (2000) 1,022 <					
End Dhanrajani (2005) 8 72 Dhanrajani (2005) 16 72 Levine (2002) 675 78 Cosci (1997) 423 84 Norton (2001) 14 84 Thilander (1999) 15 96 Bianco (2000) 252 96 Hass (2002) 76 120 Priest (1999) 119 120 Schropp (2005) 23 24 Orenstein (2000) 247 36 Ledermann (1993) 42 36 Andersson (1995) 19 36 Andersson (1995) 19 36 Andersson (1995) 19 36 Andersson (1998) 86 60 Andersson (1998) 86 60 Andersson (1998) 86 60 Andersson (1998) 34 96 Henry (1996) 107 60 Gibbard (2002) 30 70 Becker (1998) 934 96 Nentoxi (2000) 1,022 84 Becker (1998) <td></td> <td></td> <td>298</td> <td></td> <td>- 1</td>			298		- 1
B Dhanrajani (2005) 16 72 Levine (2002) 675 78 Cosci (1997) 423 84 Norton (2001) 14 84 Thilander (1999) 15 96 Schwartz-Arad (2000) 56 96 Bianco (2000) 252 96 Hass (2002) 76 120 Priest (1999) 119 120 Orenstein (2005) 23 24 Average Schropp (2005) 23 24 Andersson (1993) 42 36 Andersson (1995) 19 36 Andersson (1995) 19 36 Andersson (1995) 19 36 Andersson (1998) 38 60 Andersson (1998) 38 60 Andersson (1998) 36 60 Andersson (1998) 36 60 Andersson (1998) 36 60 Andersson (1998) 36 60 Andersson (1998) 134 96 Andersson (2000) 1,022 84					
Oostor (1991) 123 84 Thrilander (1999) 15 96 Schwartz-Arad (2000) 56 96 Bianco (2000) 252 96 Hass (2002) 76 120 Priest (1999) 119 120 Schropp (2005) 23 24 Schropp (2005) 23 24 Orenstein (2000) 24/7 36 Ledermann (1993) 42 36 Andersson (1995) 19 36 Andersson (1995) 19 36 Andersson (1995) 19 36 Andersson (1998) 38 60 Andersson (1998) 38 60 Andersson (1998) 38 60 Andersson (1998) 134 96 Nnentwig (2004) 943 144 Johnson (2005) 134 96 Nnentwig (2004) 943 144 Johnson (2002) 117 36 Hatzikyriakos (1992) 154 36 Tilashalski (2004) 59 48 Wentink (193	ant	Dhanrajani (2005) Dhanrajani (2005)			
Oostor (1991) 123 84 Thrilander (1999) 15 96 Schwartz-Arad (2000) 56 96 Bianco (2000) 252 96 Hass (2002) 76 120 Priest (1999) 119 120 Schropp (2005) 23 24 Schropp (2005) 23 24 Orenstein (2000) 24/7 36 Ledermann (1993) 42 36 Andersson (1995) 19 36 Andersson (1995) 19 36 Andersson (1995) 19 36 Andersson (1998) 38 60 Andersson (1998) 38 60 Andersson (1998) 38 60 Andersson (1998) 134 96 Nnentwig (2004) 943 144 Johnson (2005) 134 96 Nnentwig (2004) 943 144 Johnson (2002) 117 36 Hatzikyriakos (1992) 154 36 Tilashalski (2004) 59 48 Wentink (193	ldm	Levine (2002)	675	78	
Thilander (1999) 15 96 Schwartz-Arad (2000) 56 96 Bianco (2000) 252 96 Hass (2002) 76 120 Priest (1999) 119 120 Schropp (2005) 23 24 Orenstein (2000) 247 36 Rodriguez (2000) 2,900 36 Andersson (1993) 42 36 Andersson (1995) 19 36 Andersson (1995) 19 36 Andersson (1999) 33 48 Watson (1999) 33 48 Wenstrom (2005) 45 60 Schreiler (1998) 99 60 Andersson (1998) 38 60 Andersson (1998) 38 60 Andersson (1998) 36 70 Brocard (2000) 1.022 84 Becker (1998) 134 96 Nnentwig (2004) 943 144 Johnson (2000) 1.022 84 Becker (1998) 516 58 Alley (2004)	-				
Schwartz-Arad (2000) 56 96 Bianco (2000) 252 96 Hass (2002) 76 120 Priest (1999) 119 120 Schropp (2005) 23 24 Orenstein (2000) 247 36 Ledermann (1993) 42 36 Rodriguez (2000) 2,900 36 Laney (2004) 95 36 Andersson (1995) 19 36 Andersson (1995) 19 36 Andersson (1995) 19 36 Andersson (1999) 33 48 Wennstrom (2005) 45 60 Scheller (1998) 99 60 Andersson (1998) 38 60 Andersson (1998) 36 Becker (1998) 107 60 Gibbard (2002) 30 70 Becker (1998) 134 96 Nnentwig (2004) 943 144 Johnson (2000) 59 36 Nnentwig (2004) 943 144 Johnson (2000) 59 36 Pooled estimate Doyle (2006) 96 12 Mannocci (2002) 117 36 Hatzikyriakos (1992) 154 36 Tilashalski (2004) 59 48 Mentink (1993) 516 58 Alley (2004) 48 60 Lazarski (2004) 19,817 72 Bergman (1989) 96 72 Dammaschke (2003) 190 120 Aquilino (2002) 157 120 Linde (1984) 51 120 Doyled estimate 0.4 0.5 0.6 0.7 0.8 0.9 1.0					
Hass (2002) 76 120 Priest (1999) 119 120 Schropp (2005) 23 24 Orenstein (2000) 247 36 Ledermann (1993) 42 36 Rodriguez (2000) 2,900 36 Laney (2004) 95 36 Andersson (1995) 19 36 Andersson (1995) 19 36 Andersson (1995) 19 36 Andersson (1998) 48 60 Scheller (1998) 99 60 Scheller (1998) 99 60 Andersson (1998) 38 60 Andersson (1998) 45 60 Scheller (1998) 107 60 Gibbard (2002) 30 70 Becker (1999) 282 72 Brocard (2004) 1072 84 Becker (1998) 134 96 Nnentwig (2004) 943 144 Johnson (2000) 1,022 84 Becker (1998) 134 96 Nnentwig (2004) 943 144 Johnson (2000) 59 36 Pooled estimate Doyle (2006) 96 12 Mannocci (2002) 117 36 Hatzikyriakos (1992) 154 36 Tilashalski (2004) 59 48 Alley (2004) 297 60 Lynch (2004) 19,817 72 Bergman (1989) 96 72 Dammaschke (2003) 190 120 Aquilino (2002) 157 120 Linde (1984) 51 120 Pooled estimate 0.4 0.5 0.6 0.7 0.8 0.9 1.0		Schwartz-Arad (2000)			
Priest (1999) 119 120 Schropp (2005) 23 24 Orenstein (2000) 247 36 Ledermann (1993) 42 36 Rodriguez (2000) 2,900 36 Laney (2004) 95 36 Andersson (1995) 19 36 Andersson (1995) 19 36 Morris (2001) 251 48 Watson (1998) 99 60 Andersson (1998) 38 60 Andersson (1998) 38 60 Andersson (1998) 38 60 Andersson (1998) 38 60 Andersson (1998) 282 72 Brocard (2000) 1,022 84 Becker (1998) 134 96 Nnentwig (2004) 943 144 Johnson (2000) 59 36 Pooled estimate Doyle (2006) 96 12 Mannocci (2002) 117 36 Hatzikyriakos (1992) 154 36 Tilashalski (2004) 59 48 Mentink (1993) 516 58 Alley (2004) 297 60 Lazarski (2001) 19,817 72 Bergman (1989) 96 72 Dammaschke (2003) 190 120 Aquilino (2002) 157 120 Aquilino (2002) 157 120 Doyle (1985) 51 120 Pooled estimate					T
Schropp (2005) 23 24 Orenstein (2000) 247 36 Ledermann (1993) 42 36 Rodriguez (2000) 2,900 36 Laney (2004) 95 36 Andersson (1995) 19 36 Andersson (1995) 19 36 Morris (2001) 251 48 Watson (1998) 99 60 Andersson (1998) 38 60 Andersson (1998) 38 60 Andersson (1998) 38 60 Andersson (1998) 107 60 Gibbard (2002) 30 70 Becker (1998) 134 96 Nnentwig (2004) 943 144 Johnson (2000) 1,022 84 Becker (1998) 134 96 Nnentwig (2004) 943 144 Johnson (2000) 59 36 Pooled estimate Doyle (2006) 96 12 Mannocci (2002) 117 36 Hatzikyriakos (1992) 154 36 Tilashalski (2004) 59 48 Mentink (1993) 516 58 Alley (2004) 297 60 Lynch (2004) 48 60 Lynch (2002) 157 120 Anduino (2002) 157 120 Dammaschke (2003) 190 120 Aquilino (2002) 157 120 Linde (1984) 51 120 Pooled estimate		Priest (1999)	119	120	_
Orenstein (2000) 247 36 Ledermann (1993) 42 36 Rodriguez (2000) 2,900 36 Laney (2004) 95 36 Andersson (1995) 19 36 Andersson (1995) 19 36 Morris (2001) 251 48 Watson (1999) 33 48 Wennstrom (2005) 45 60 Scheller (1998) 99 60 Andersson (1998) 38 60 Andersson (1998) 65 60 Henry (1996) 107 60 Gibbard (2002) 30 70 Becker (1998) 134 96 Nnentwig (2004) 943 144 Johnson (2000) 1,022 84 Becker (1998) 134 96 Nnentwig (2004) 943 144 Johnson (2000) 59 36 Pooled estimate Doyle (2006) 96 12 Mannocci (2002) 117 36 Hatzikyriakos (1992) 154 36 Tilashalski (2004) 59 48 Mentink (1993) 516 58 Alley (2004) 297 60 Lynch (2004) 48 60 Doyle (2006) 96 72 Dammaschke (2003) 190 120 Aquilino (2002) 157 120 Linde (1984) 51 120 Pooled estimate 0.4 0.5 0.6 0.7 0.8 0.9 1.0					Average
Ledermann (1993) 42 36 Rodriguez (2000) 2,900 36 Laney (2004) 95 36 Andersson (1995) 19 36 Andersson (1995) 19 36 Morris (2001) 251 48 Wenstrom (2005) 45 60 Scheller (1998) 38 60 Andersson (1998) 38 60 Andersson (1998) 38 60 Andersson (1998) 107 60 Gibbard (2002) 30 70 Becker (1999) 282 72 Brocard (2000) 1,022 84 Becker (1998) 134 96 Nnentwig (2004) 943 1444 Johnson (2000) 59 36 Doyle (2006) 96 12 Mannocci (2002) 117 36 Hatzikyriakos (1992) 154 36 Tilashalski (2004) 59 48 Mentink (1993) 516 58 Alley (2004) 48 60 Lynch (2004) 48 60 Lynch (2002) 157 120 Dammaschke (2003) 190 120 Aquilino (2002) 157 120 Linde (1984) 51 120 Pooled estimate 0.4 0.5 0.6 0.7 0.8 0.9 1.0					-
Laney (2004) 95 36 Andersson (1995) 19 36 Andersson (1995) 19 36 Morris (2001) 251 48 Watson (1999) 33 48 Wennstrom (2005) 45 60 Scheller (1998) 99 60 Andersson (1998) 65 60 Henry (1996) 107 60 Gibbard (2002) 30 70 Becker (1999) 282 72 Brocard (2000) 1.022 84 Becker (1998) 134 96 Nnentwig (2004) 943 144 Johnson (2000) 59 36 Pooled estimate Doyle (2006) 96 12 Mannocci (2002) 117 36 Hatzikyriakos (1992) 154 36 Tilashalski (2004) 59 48 Mentink (1993) 516 58 Alley (2004) 48 60 Lazarski (2001) 19,817 72 Bergman (1989) 96 72 Dammaschke (2003) 190 120 Aquilino (2002) 157 120 Linde (1984) 51 120 Pooled estimate 0.4 0.5 0.6 0.7 0.8 0.9 1.0		Ledermann (1993)			
Andersson (1995) 19 36 Andersson (1995) 19 36 Morris (2001) 251 48 Watson (1999) 33 48 Wennstrom (2005) 45 60 Scheller (1998) 99 60 Andersson (1998) 38 60 Andersson (1998) 65 60 Henry (1996) 107 60 Gibbard (2002) 30 70 Becker (1999) 282 72 Brocard (2000) 1,022 84 Becker (1998) 134 96 Nnentwig (2004) 943 1444 Johnson (2000) 59 36 Pooled estimate Doyle (2006) 96 12 Mannocci (2002) 117 36 Hatzikyriakos (1992) 154 36 Tilashalski (2004) 59 48 Mentink (1993) 516 58 Alley (2004) 297 60 Lynch (2004) 48 60 Lazarski (2001) 19,817 72 Bergman (1989) 96 72 Dammaschke (2003) 190 120 Aquilino (2002) 157 120 Linde (1984) 51 120 Pooled estimate 0.4 0.5 0.6 0.7 0.8 0.9 1.0					_
Morris (2001) 251 48 Watson (1999) 33 48 Wennstrom (2005) 45 60 Scheller (1998) 99 60 Andersson (1998) 38 60 Andersson (1998) 65 60 Henry (1996) 107 60 Gibbard (2002) 30 70 Becker (1999) 282 72 Brocard (2000) 1,022 84 Becker (1998) 134 96 Nnentwig (2004) 943 144 Johnson (2000) 59 36 Pooled estimate Doyle (2006) 96 12 Mannocci (2002) 117 36 Hatzikyriakos (1992) 154 36 Tilashalski (2004) 59 48 Mentink (1993) 516 58 Alley (2004) 297 60 Lynch (2004) 48 60 Lazarski (2001) 19,817 72 Bergman (1989) 96 72 Dammaschke (2003) 190 120 Aquilino (2002) 157 120 Linde (1984) 51 120 Pooled estimate 0.4 0.5 0.6 0.7 0.8 0.9 1.0					
Watson (1999) 33 48 Wennstrom (2005) 45 60 Scheller (1998) 99 60 Andersson (1998) 38 60 Andersson (1998) 65 60 Henry (1996) 107 60 Gibbard (2002) 30 70 Becker (1999) 282 72 Brocard (2000) 1,022 84 Becker (1998) 134 96 Nnentwig (2004) 943 144 Johnson (2000) 59 36 Pooled estimate Doyle (2006) 96 12 Fair Mannocci (2002) 117 36 Hatzikyriakos (1992) 154 36 Tilashalski (2004) 59 48 Mentink (1993) 516 58 Alley (2004) 297 60 Lynch (2004) 48 60 Lazarski (2001) 19,817 72 Bergman (1989) 96 72 Dammaschke (2003) 190 120 Aquilino (2002) 157 120 Linde (1984) 51 120 Pooled estimate 0.4 0.5 0.6 0.7 0.8 0.9 1.0					-
Wennstrom (2005) 45 60 Scheller (1998) 99 60 Andersson (1998) 38 60 Andersson (1998) 65 60 Henry (1996) 107 60 Gibbard (2002) 30 70 Becker (1999) 282 72 Brocard (2000) 1,022 84 Becker (1998) 134 96 Nnentwig (2004) 943 144 Johnson (2000) 59 36 Pooled estimate Doyle (2006) 96 12 Mannocci (2002) 117 36 Hatzikyriakos (1992) 154 36 Tilashalski (2004) 59 48 Mentink (1993) 516 58 Alley (2004) 297 60 Lynch (2004) 48 60 Lazarski (2001) 19,817 72 Bergman (1989) 96 72 Dammaschke (2003) 190 120 Aquilino (2002) 157 120 Linde (1984) 51 120 Pooled estimate 0.4 0.5 0.6 0.7 0.8 0.9 1.0					
Andersson (1998) 38 60 Andersson (1998) 65 60 Henry (1996) 107 60 Gibbard (2002) 30 70 Becker (1999) 282 72 Brocard (2000) 1,022 84 Becker (1998) 134 96 Nnentwig (2004) 943 144 Johnson (2000) 59 36 Pooled estimate Doyle (2006) 96 12 Mannocci (2002) 117 36 Hatzikyriakos (1992) 154 36 Tilashalski (2004) 59 48 Mentink (1993) 516 58 Alley (2004) 48 60 Lazarski (2001) 19,817 72 Bergman (1989) 96 72 Dammaschke (2003) 190 120 Aquilino (2002) 157 120 Linde (1984) 51 120 Pooled estimate 0.4 0.5 0.6 0.7 0.8 0.9 1.0		Wennstrom (2005)	45	60	
Andersson (1998) 65 60 Henry (1996) 107 60 Gibbard (2002) 30 70 Becker (1999) 282 72 Brocard (2000) 1,022 84 Becker (1998) 134 96 Nnentwig (2004) 943 144 Johnson (2000) 59 36 Pooled estimate Doyle (2006) 96 12 Mannocci (2002) 117 36 Hatzikyriakos (1992) 154 36 Tilashalski (2004) 59 48 Mentink (1993) 516 58 Alley (2004) 48 60 Lazarski (2001) 19,817 72 Bergman (1989) 96 72 Dammaschke (2003) 190 120 Aquilino (2002) 157 120 Linde (1984) 51 120 Pooled estimate 0.4 0.5 0.6 0.7 0.8 0.9 1.0					
Henry (1996) 107 60 Gibbard (2002) 30 70 Becker (1999) 282 72 Brocard (2000) 1,022 84 Becker (1998) 134 96 Nnentwig (2004) 943 144 Johnson (2000) 59 36 Pooled estimate Doyle (2006) 96 12 Mannocci (2002) 117 36 Hatzikyriakos (1992) 154 36 Tilashalski (2004) 59 48 Mentink (1993) 516 58 Alley (2004) 297 60 Lynch (2004) 48 60 Lazarski (2001) 19,817 72 Bergman (1989) 96 72 Dammaschke (2003) 190 120 Aquilino (2002) 157 120 Linde (1984) 51 120 Pooled estimate 0.4 0.5 0.6 0.7 0.8 0.9 1.0					- f
Becker (1999) 282 72 Brocard (2000) 1,022 84 Becker (1998) 134 96 Nnentwig (2004) 943 144 Johnson (2000) 59 36 Pooled estimate Doyle (2006) 96 12 Mannocci (2002) 117 36 Hatzikyriakos (1992) 154 36 Tilashalski (2004) 59 48 Mentink (1993) 516 58 Alley (2004) 48 60 Lazarski (2001) 19,817 72 Bergman (1989) 96 72 Dammaschke (2003) 190 120 Aquilino (2002) 157 120 Linde (1984) 51 120 Pooled estimate 0.4 0.5 0.6 0.7 0.8 0.9 1.0		Henry (1996)			
Brocard (2000) 1,022 84 Becker (1998) 134 96 Nnentwig (2004) 943 144 Johnson (2000) 59 36 Pooled estimate Doyle (2006) 96 12 Mannocci (2002) 117 36 Hatzikyriakos (1992) 154 36 Tilashalski (2004) 59 48 Mentink (1993) 516 58 Alley (2004) 297 60 Lynch (2004) 48 60 Lazarski (2001) 19,817 72 Bergman (1989) 96 72 Dammaschke (2003) 190 120 Aquilino (2002) 157 120 Linde (1984) 51 120 Pooled estimate 0.4 0.5 0.6 0.7 0.8 0.9 1.0					- H _1
Nnentwig (2004) 943 144 Johnson (2000) 59 36 Pooled estimate Better Doyle (2006) 96 12 Mannocci (2002) 117 36 Hatzikyriakos (1992) 154 36 Tilashalski (2004) 59 48 Mentink (1993) 516 58 Alley (2004) 297 60 Lynch (2004) 48 60 Lazarski (2001) 19,817 72 Bergman (1989) 96 72 Dammaschke (2003) 190 120 Aquilino (2002) 157 120 Linde (1984) 51 120 Pooled estimate 0.4 0.5 0.6 0.7 0.8 0.9 1.0		Brocard (2000)	1,022	84	
Johnson (2000) 59 36 Pooled estimate Doyle (2006) 96 12 Mannocci (2002) 117 36 Hatzikyriakos (1992) 154 36 Tilashalski (2004) 59 48 Mentink (1993) 516 58 Alley (2004) 297 60 Uynch (2004) 48 60 Lazarski (2001) 19,817 72 Bergman (1989) 96 72 Dammaschke (2003) 190 120 Aquilino (2002) 157 120 Linde (1984) 51 120 Pooled estimate 0.4 0.5 0.6 0.7 0.8 0.9 1.0		Nnentwig (2004)			
Doyle (2006) 96 12 Fair Mannocci (2002) 117 36 Hatzikyriakos (1992) 154 36 Tilashalski (2004) 59 48 Mentink (1993) 516 58 Alley (2004) 297 60 Lynch (2004) 48 60 Lazarski (2001) 19,817 72 Bergman (1989) 96 72 Dammaschke (2003) 190 120 Aquilino (2002) 157 120 Sorensen (1985) 51 120 Pooled estimate 0.4 0.5 0.6 0.7 0.8 0.9 1.0		Johnson (2000)			Better
Mannocci (2002) 117 36 Hatzikyriakos (1992) 154 36 Tilashalski (2004) 59 48 Mentink (1993) 516 58 Alley (2004) 297 60 Uynch (2004) 48 60 Lazarski (2001) 19,817 72 Bergman (1989) 96 72 Dammaschke (2003) 190 120 Aquilino (2002) 157 120 Linde (1984) 51 120 Sorensen (1985) 51 120 Pooled estimate		Pooled estimate			•
Mannocci (2002) 117 36 Hatzikyriakos (1992) 154 36 Tilashalski (2004) 59 48 Mentink (1993) 516 58 Alley (2004) 297 60 Uynch (2004) 48 60 Lazarski (2001) 19,817 72 Bergman (1989) 96 72 Dammaschke (2003) 190 120 Aquilino (2002) 157 120 Linde (1984) 51 120 Sorensen (1985) 51 120 Pooled estimate		Doyle (2006)	96	12	- Fair
Tilashalski (2004) 59 48 Mentink (1993) 516 58 Alley (2004) 297 60 Lynch (2004) 48 60 Lazarski (2001) 19,817 72 Bergman (1989) 96 72 Dammaschke (2003) 190 120 Aquilino (2002) 157 120 Linde (1984) 51 120 Sorensen (1985) 51 120 Pooled estimate 0.4 0.5 0.6 0.7 0.8 0.9 1.0		Mannocci (2002)			Τ-
Mentink (1993) 516 58 Alley (2004) 297 60 Lynch (2004) 48 60 E Lazarski (2001) 19,817 72 Bergman (1989) 96 72 Dammaschke (2003) 190 120 Aquilino (2002) 157 120 Linde (1984) 51 120 Sorensen (1985) 51 120 Pooled estimate 0.4 0.5 0.6 0.7 0.8 0.9 1.0					
Second Lazarski (2004) 48 60 Lazarski (2001) 19,817 72 Bergman (1989) 96 72 Dammaschke (2003) 190 120 Aquilino (2002) 157 120 Linde (1984) 51 120 Pooled estimate 0.4 0.5 0.6 0.7 0.8 0.9 1.0		Mentink (1993)	516	58	
Bergman (1989) 96 72 Dammaschke (2003) 190 120 Aquilino (2002) 157 120 Linde (1984) 51 120 Sorensen (1985) 51 120 Pooled estimate 0.4 0.5 0.6 0.7 0.8 0.9 1.0	0				
Bergman (1989) 96 72 Dammaschke (2003) 190 120 Aquilino (2002) 157 120 Linde (1984) 51 120 Sorensen (1985) 51 120 Pooled estimate 0.4 0.5 0.6 0.7 0.8 0.9 1.0	nde	Lazarski (2001)			
Aquilino (2002) 157 120 Linde (1984) 51 120 Sorensen (1985) 51 120 Pooled estimate 0.4 0.5 0.6 0.7 0.8 0.9 1.0	ш	Bergman (1989)	96	72	
Linde (1984) 51 120 Sorensen (1985) 51 120 Pooled estimate 0.4 0.5 0.6 0.7 0.8 0.9 1.0					
Pooled estimate		Linde (1984)	51	120 —	- -
0.4 0.5 0.6 0.7 0.8 0.9 1.0		Sorensen (1985)	51	120	
		FUUIEU ESLIMATE			~
Survival rate					
				Survival	rate

tain degree of heterogeneity is expected due to clinical and methodological differences between implant and root canal studies. Endodontic treatment is primarily performed for the treatment and prevention of apical periodontitis. Thus, root canal treatment usually deals with the eradication of infection, while implants are mostly placed into relatively healthy surroundings. Another source of heterogeneity could arise from diversity in the technical expertise of the clinicians. As stated earlier, a number of studies investigating survival of root canal-treated teeth were based on the work of dental students.

Central to this systematic review was the determination of what constitutes appropriate treatment for a compromised tooth. A definitive randomized controlled trial comparing the survival of restored root canal-treated teeth and single-tooth implants would be ideal but far from achievable. A significant limitation of this systematic review was the paucity of available literature on the survival of root canal-treated teeth with coronal coverage. Most of the studies reported radiographic success without accounting for the type of coronal coverage. It is recommended that future studies attempt to provide survival data that are more relevant to current practice. Furthermore, studies should also report raw data to facilitate interpretation of the findings. The coronal restoration of endodontically treated teeth is important and must be used as a definite variable in data analysis. There is a dearth of studies dealing with survival rates of restored endodontically treated teeth, especially those dealing with retreatment, teeth with periapical lesions, and surgical endodontics. In the absence of rigorous scientific data, the effectiveness of the given procedures cannot be determined. These limitations illustrate the need for a standardized approach to the presentation of survival results of restored endodontically treated teeth as well as dental implants.

The choice to replace a single missing tooth can be based on the primary decision that the restorability of the tooth is in doubt.¹³⁷ It is beyond the scope of this review to discuss the decision-making process for the treatment of compromised teeth. However, it is important to develop explicit criteria for determination of what constitutes appropriate treatment of a compromised tooth. The development of consensus criteria for these contemporary treatment options through the joint efforts of Academy of Osseointegration and American Association of Endodontists would be considered ideal.

CONCLUSIONS

During treatment planning for a patient one must take into account a complex array of factors. The results of this systematic review indicate that the decision to treat a tooth endodontically or replace it with an implant must be based on factors other than treatment outcome. Nonsurgical root canal therapy followed by an appropriate restoration and singletooth implants are both excellent and predictable treatments for the retention of compromised teeth. The diverse clinical conditions and available surgical options highlight the need to develop optimal diagnostic and treatment guidelines for compromised teeth. Viable treatment options, including dental implants, will enhance treatment planning when added to the existing range of endodontic treatment options. However, it is the authors' opinion that priority should be given first to treatment modalities that aim at preserving the natural dentition before embarking on extraction and replacement.

ACKNOWLEDGMENT

Statistical analyses presented in this review were conducted by Howard M. Proskin & Associates, Rochester, New York.

REFERENCES

- Brånemark PI, Hansson BO, Adell R, et al. Osseointegrated implants in the treatment of the edentulous jaw. Experience from a 10-year period. Scand J Plast Reconstr Surg Suppl 1977;16:1–132.
- Creugers NH, Kreulen CM, Snoek PA, de Kanter RJ. A systematic review of single-tooth restorations supported by implants. J Dent 2000;28:209–217.
- Schnitman PA, Shulman LB. Recommendations of the consensus conference on dental implants. J Am Dent Assoc 1979:98:373–377.
- 4. Wennberg J.The paradox of appropriate care. JAMA 1987;258:2568–2569.
- Creugers NH, Mentink AG, Käyser AF. An analysis of durability data on post and core restorations. J Dent 1993;21:281–284.
- Andersson B, Odman P, Lindvall AM, Brånemark PI. Surgical and prosthodontic training of general practitioners for singletooth implants: A study of treatments performed at four general practitioners' offices and at a specialist clinic after 2 years. J Oral Rehabil 1995;22:543–548.
- Andersson B, Odman P, Lindvall AM, Brånemark PI. Five-year prospective study of prosthodontic and surgical single-tooth implant treatment in general practices and at a specialist clinic. Int J Prosthodont 1998;11:351–355.
- Andersson B, Odman P, Lindvall AM, Brånemark PI. Cemented single crowns on osseointegrated implants after 5 years: Results from a prospective study on CeraOne. Int J Prosthodont 1998;11:212–218.
- Becker W, Becker BE. Replacement of maxillary and mandibular molars with single endosseous implant restorations: A retrospective study. J Prosthet Dent 1995;74:51–55.

- Becker BE, Becker W, Ricci A, Geurs N. A prospective clinical trial of endosseous screw-shaped implants placed at the time of tooth extraction without augmentation. J Periodontol 1998;69:920–926.
- Becker W, Becker BE, Alsuwyed A, Al-Mubarak S. Long-term evaluation of 282 implants in maxillary and mandibular molar positions: A prospective study. J Periodontol 1999;70:896–901.
- 12. Bianco G, Di Raimondo R, Luongo G, et al. Osseointegrated implant for single-tooth replacement: A retrospective multicenter study on routine use in private practice. Clin Implant Dent Relat Res 2000;2:152–158.
- Brocard D, Barthet P, Baysse E, et al. A multicenter report on 1,022 consecutively placed ITI implants: A 7-year longitudinal study. Int J Oral Maxillofac Implants 2000;15:691–700.
- 14. Cordioli G, Castagna S, Consolati E. Single-tooth implant rehabilitation: A retrospective study of 67 implants. Int J Prosthodont 1994;7:525–531.
- 15. Cosci F, Cosci B. A 7-year retrospective study of 423 immediate implants. Compend Contin Educ Dent 1997;18:940–942, 944.
- Deporter DA, Todescan R, Watson PA, Pharoah M, Levy D, Nardini K. Use of the Endopore dental implant to restore single teeth in the maxilla: Protocol and early results. Int J Oral Maxillofac Implants 1998;13:263–272.
- 17. Dhanrajani PJ, Al-Rafee MA. Single-tooth implant restorations: A retrospective study. Implant Dent 2005;14:125–130.
- Doyle SL, Hodges JS, Pesun IJ, Law AS, Bowles WR. Retrospective cross sectional comparison of initial non-surgical endodontic treatment and single-tooth implants. J Endod 2006;32:822–827.
- Ekfeldt A, Carlsson GE, Borjesson G. Clinical evaluation of single-tooth restorations supported by osseointegrated implants: A retrospective study. Int J Oral Maxillofac Implants 1994;9:179–183.
- 20. Engquist B, Nilson H, Astrand P. Single-tooth replacement by osseointegrated Brånemark implants. A retrospective study of 82 implants. Clin Oral Implants Res 1995;6:238–245.
- Gibbard LL, Zarb G. A 5-year prospective study of implant-supported single-tooth replacements. J Can Dent Assoc 2002;68:110–116.
- 22. Gomez-Roman G, Schulte W, d'Hoedt B, Axman-Krcmar D. The Frialit-2 implant system: Five-year clinical experience in singletooth and immediately postextraction applications. Int J Oral Maxillofac Implants 1997;12:299–309.
- Gomez-Roman G, Kruppenbacher M, Weber H, Schulte W. Immediate postextraction implant placement with root-analog stepped implants: Surgical procedure and statistical outcome after 6 years. Int J Oral Maxillofac Implants 2001;16:503–513.
- 24. Haas R, Polak C, Furhauser R, Mailath-Pokorny G, Dortbudak O, Watzek G. A long-term follow-up of 76 Brånemark singletooth implants. Clin Oral Implants Res 2002;13:38–43.
- Henry PJ, Laney WR, Jemt T, et al. Osseointegrated implants for single-tooth replacement: A prospective 5-year multicenter study. Int J Oral Maxillofac Implants 1996;11:450–455.
- 26. Jemt T, Pettersson P. A 3-year follow-up study on single implant treatment. J Dent 1993;2:203–208.
- 27. Johnson RH, Persson GR. Evaluation of a single-tooth implant. Int J Oral Maxillofac Implants 2000;15:396–404.
- Kemppainen P, Eskola S, Ylipaavalniemi P. A comparative prospective clinical study of two single-tooth implants: A preliminary report of 102 implants. J Prosthet Dent 1997;77:382–387.
- 29. Laney WR, Jemt T, Harris D, et al. Osseointegrated implants for single-tooth replacement: Progress report from a multicenter prospective study after 3 years. Int J Oral Maxillofac Implants 1994;9:49–54.

- Ledermann PD, Hassell TM, Hefti AF. Osseointegrated dental implants as alternative therapy to bridge construction or orthodontics in young patients: Seven years of clinical experience. Pediatr Dent 1993;15:327–333.
- 31. Levine RA, Clem DS 3rd, Wilson TG Jr, Higginbottom F, Saunders SL. A multicenter retrospective analysis of the ITI implant system used for single-tooth replacements: Preliminary results at 6 or more months of loading. Int J Oral Maxillofac Implants 1997;12:237–242.
- Levine RA, Clem D, Beagle J, et al. Multicenter retrospective analysis of the solid-screw ITI implant for posterior singletooth replacements. Int J Oral Maxillofac Implants 2002;17:550–616.
- Malevez C, Hermans M, Daelemans P. Marginal bone levels at Brånemark system implants used for single-tooth restoration. The influence of implant design and anatomical region. Clin Oral Implants Res 1996;7:162–169.
- 34. McMillan AS, Allen PF, Bin Ismail I. A retrospective multicenter evaluation of single-tooth implant experience at three centers in the United Kingdom. J Prosthet Dent 1998;79:410–414.
- Morris HF, Winkler S, Ochi S. A 48-month multicentric clinical investigation: Implant design and survival. J Oral Implantol 2001;27:180–186.
- 36. Nentwig GH. Ankylos implant system: Concept and clinical application. J Oral Implantol 2004;30:171–177.
- 37. Norton MR. Biologic and mechanical stability of single-tooth implants: 4- to 7-year follow-up. Clin Implant Dent Relat Res 2001;3:214–220.
- Orenstein IH, Petrazzuolo V, Morris HF, Ochi S. Variables affecting survival of single-tooth hydroxyapatite-coated implants in anterior maxillae at 3 years. Ann Periodontol 2000;5:68–78.
- Palmer RM, Palmer PJ, Smith BJ. A 5-year prospective study of Astra single-tooth implants. Clin Oral Implants Res 2000;11:179–182.
- 40. Pecora G, Andreana S, Covani U, De Leonardis D, Schifferle RE. New directions in surgical endodontics; immediate implantation into an extraction site. J Endod 1996;22:135–139.
- Polizzi G, Fabbro S, Furri M, Herrmann I, Squarzoni S. Clinical application of narrow Brånemark System implants for singletooth restorations. Int J Oral Maxillofac Implants 1999;14:496–503.
- 42. Priest G. Single-tooth implants and their role in preserving remaining teeth: A 10-year survival study. Int J Oral Maxillofac Implants 1999;14:181–188.
- Rodriguez AM, Orenstein IH, Morris HF, Ochi S. Survival of various implant-supported prosthesis designs following 36 months of clinical function. Ann Periodontol 2000;5:101–108.
- 44. Rosenquist B, Grenthe B. Immediate placement of implants into extraction sockets: Implant survival. Int J Oral Maxillofac Implants 1996;11:205–209.
- Scheller H, Urgell JP, Kultje C, et al. A 5-year multicenter study on implant-supported single crown restorations. Int J Oral Maxillofac Implants 1998;13:212–218.
- Schmitt A, Zarb GA. The longitudinal clinical effectiveness of osseointegrated dental implants for single-tooth replacement. Int J Prosthodont 1993;6:197–202.
- 47. Schropp L, Kostopoulos L, Wenzel A, Isidor F. Clinical and radiographic performance of delayed-immediate single-tooth implant placement associated with peri-implant bone defects. A 2-year prospective, controlled, randomized followup report. J Clin Periodontol 2005;32:480–487.
- Schwartz-Arad D, Samet N, Samet N. Single-tooth replacement of missing molars: A retrospective study of 78 implants. J Periodontol 1999;70:449–454.

- 49. Schwartz-Arad D, Grossman Y, Chaushu G. The clinical effectiveness of implants placed immediately into fresh extraction sites of molar teeth. J Periodontol 2000;71:839–844.
- 50. Simon RL. Single implant-supported molar and premolar crowns: A ten-year retrospective clinical report. J Prosthet Dent 2003;90:517–521.
- 51. Smith RA, Berger R, Dodson TB. Risk factors associated with dental implants in healthy and medically compromised patients. Int J Oral Maxillofac Implants 1992;7:367–372.
- Taylor RC, McGlumphy EA, Tatakis DN, Beck FM. Radiographic and clinical evaluation of single-tooth Biolok implants: A 5year study. Int J Oral Maxillofac Implants 2004;19:849–854.
- Thilander B, Odman J, Jemt T. Single implants in the upper incisor region and their relationship to the adjacent teeth. An 8-year follow-up study. Clin Oral Implants Res 1999:10:346–355.
- Tolman DE, Keller EE. Endosseous implant placement immediately following dental extraction and alveoloplasty: Preliminary report with 6-year follow-up. Int J Oral Maxillofac Implants 1991;6:24–28.
- Vehemente VA, Chuang SK, Daher S, Muftu A, Dodson TB. Risk factors affecting dental implant survival. J Oral Implantol 2002;28:74–81.
- Vermylen K, Collaert B, Linden U, Bjorn AL, De Bruyn H. Patient satisfaction and quality of single-tooth restorations. Clin Oral Implants Res 2003;14:119–124.
- 57. Vigolo P, Givani A. Clinical evaluation of single-tooth miniimplant restorations: A five-year retrospective study. J Prosthet Dent 2000;84:50–54.
- Watson CJ, Tinsley D, Ogden AR, Mulay S, Davison EM. A 3 to 4 year study of single-tooth hydroxyapatite coated endosseous dental implants. Br Dent J 1999;187:90–94.
- Wennstrom JL, Ekestubbe A, Grondahl K, Karlsson S, Lindhe J. Implant-supported single-tooth restorations: A 5-year prospective study. J Clin Periodontol 2005;32:567–574.
- Zinsli B, Sagesser T, Mericske E, Mericske-Stern R. Clinical evaluation of small-diameter ITI implants: A prospective study. Int J Oral Maxillofac Implants 2004;19:92–99.
- Andersson B. A study of 184 consecutive patients referred for single-tooth replacement. Clin Oral Implants Res 1995;6:232–237.
- 62. Appleton RS, Nummikoski PV, Pigno MA, Cronin RJ, Chung KH. A radiographic assessment of progressive loading on bone around single osseointegrated implants in the posterior maxilla. Clin Oral Implants Res 2005;16:161–167.
- Bakaeen LG, Winkler S, Neff PA. The effect of implant diameter, restoration design, and occlusal table variations on screw loosening of posterior single-tooth implant restorations. J Oral Implantol 2001;27:63–72.
- Balshi TJ, Hernandez RE, Pryszlak MC, Rangert B. A comparative study of one implant versus two replacing a single molar. Int J Oral Maxillofac Implants 1996;11:372–378.
- Buser D. Implants in the atrophic partially edentulous maxilla. Single tooth gaps vs extended edentulous spaces. Int J Oral Maxillofac Implants 2003;18:761–763.
- 66. Carrion JB, Barbosa IR. Single implant-supported restorations in the anterior maxilla. Int J Periodontics Restorative Dent 2005;25:149–155.
- 67. Christensen GJ. Implant prosthodontics: From single tooth to complex cases. J Oral Implantol 2002;28:244–248.
- Fugazzotto PA. A comparison of the success of root resected molars and molar position implants in function in a private practice: Results of up to 15-plus years. J Periodontol 2001;72:1113–1123.

- 69. Ganeles J, Wismeijer D. Early and immediately restored and loaded dental implants for single-tooth and partial-arch applications. Int J Oral Maxillofac Implants 2004;19(suppl):92–102.
- 70. Ghorbani H, Pipko DJ. One-piece dowel-crown on single endosseous implants. Implant Dent 2003;12:232–234.
- Gomes A, Lozada JL, Caplanis N, Kleinman A. Immediate loading of a single hydroxyapatite-coated threaded root form implant: A clinical report. J Oral Implantol 1998;24:159–166.
- Hebel K, Gajjar R, Hofstede T. Single-tooth replacement: Bridge vs. implant-supported restoration. J Can Dent Assoc 2000;66:435–438.
- 73. Hess D, Buser D, Dietschi D, Grossen G, Schonenberger A, Belzer UC. Esthetic single-tooth replacement with implants: A team approach. Quintessence Int 1998;29:77–86.
- 74. Knox R, Lee K, Meffert R. Placement of hydroxyapatite-coated endosseous implants in fresh extraction sites: A case report. Int J Periodontics Restorative Dent 1993;13:245–253.
- Kosinski T. Single tooth-by-tooth crowns over Frialit-2 implants. J Oral Implantol 2000;26:20–27.
- Krennmair G, Ulm C. The symphyseal single-tooth implant for anchorage of a mandibular complete denture in geriatric patients: A clinical report. Int J Oral Maxillofac Implants 2001;16:98–104.
- 77. Lew I, Maresca MJ, Greene D. A fifteen year report of a single tooth replacement system. J Oral Implantol 1979;8:534–552.
- Lytle JD. Twelve-year clinical report on multiple endodontic implant stabilizers. J Prosthet Dent 1992;67:749–751.
- McArdle BF, Clarizio LF. An alternative method for restoring single-tooth implants. J Am Dent Assoc 2001;132:1269–1273.
- Muftu A, Chapman RJ. Replacing posterior teeth with freestanding implants: Four-year prosthodontic results of a prospective study. J Am Dent Assoc 1998;129:1097–1102.
- Nowzari H, Chee W, Tuan A, Abou-Rass M, Landesman HM. Clinical and microbiological aspects of the Sargon immediate load implant. Compend Contin Educ Dent. 1998;19:686–689, 693–694, 696.
- Pohl Y, Filippi A, Tekin U, Kirschner H. Periodontal healing after intentional auto-alloplastic reimplantation of injured immature upper front teeth. J Clin Periodontol 2000;27:198–204.
- 83. Rounsavelle RK. Implant-borne single tooth replacement—An illustration and rationale. J Calif Dent Assoc 2001;29:772–777.
- Ruskin JD, Morton D, Karayazgan B, Amir J. Failed root canals: The case for extraction and immediate implant placement. J Oral Maxillofac Surg 2005;63:829–831.
- 85. Tang CS, Naylor AE. Single-unit implants versus conventional treatment for compromised teeth: A brief review of the evidence. J Dent Educ 2005;69:414–418.
- Toljanic JA, Baer RA. Immediately restored single-tooth implants. Shortening treatment time to increase patient acceptance. Dent Today 2002;21:42–45.
- Vergara JA, Caffesse RG. Immediate replacement of single upper posterior teeth: A report of cases. Clin Implant Dent Relat Res 2003;5:130–136.
- Vermylen K, Collaert B, Linden U, Bjorn AL, De Bruyn H. Patient satisfaction and quality of single-tooth restorations. Clinical Oral Implants Res 2003;14:119–124.
- 89. Wöhrle PS. Single-tooth replacement in the aesthetic zone with immediate provisionalization: Fourteen consecutive case reports. Pract Periodontics Aesthet Dent 1998;10:1107–1114.
- Alley BS, Kitchens GG, Alley LW, Eleazer PD. A comparison of survival of teeth following endodontic treatment performed by general dentists or by specialists. Oral Surg Oral Med Oral Pathol Oral Radiol Endod 2004;98:115–118.
- 91. Aquilino SA, Caplan DJ. Relationship between crown placement and the survival of endodontically treated teeth. J Prosthet Dent 2002;87:256–263.

- Bergman B, Lundquist P, Sjogren U, Sundquist G. Restorative and endodontic results after treatment with cast post and cores. J Prosthet Dent 1989;61:10–55.
- Dammaschke T, Steven D, Kaup M, Ott KH. Long-term survival of root-canal-treated teeth: A retrospective study over 10 years. J Endod 2003;29:638–643.
- Hatzikyriakos AH, Reisis GI, Tsingos N. A 3-year postoperative clinical evaluation of posts and cores beneath existing crowns. J Prosthet Dent 1992;67:454–458.
- Lazarski MP, Walker WA 3rd, Flores CM, Schindler WG, Hargreaves KM. Epidemiological evaluation of the outcomes of nonsurgical root canal treatment in a large cohort of insured dental patients. J Endod 2001;27:791–796.
- 96. Linde LA.The use of composites as core material in root-filled teeth. Swed Dent J 1984;8:209–216.
- Lynch CD, Burke FM, Ni Riordain R, Hannigan A. The influence of coronal restoration type on the survival of endodontically treated teeth. Eur J Prosthodont Restor Dent 2004;12:171–176.
- Mannocci F, Bertelli E, Sherriff M, Watson TF, Ford TR. Threeyear clinical comparison of survival of endodontically treated teeth restored with either full cast coverage or with direct composite restoration. J Prosthet Dent 2002;88:297–301.
- 99. Mentink AG, Creugers NH, Meeuwissen R, Leempoel PJ, Kayser AF. Clinical performance of different post and core systems— Results of a pilot study. J Oral Rehabil 1993;20:577–584.
- 100. Sorensen JA, Martinoff JT. Endodontically treated teeth as abutments. J Prosthet Dent 1985;53:631–636.
- 101. Tilashalski KR, Gilbert GH, Boykin MJ, Shelton BJ. Root canal treatment in a population-based adult sample: Status of teeth after endodontic treatment. J Endod 2004;30:577–581.
- 102. Barbakow FH, Cleaton-Jones P, Friedman D. An evaluation of 566 cases of root canal therapy in general dental practice. 2. Postoperative observations. J Endod 1980;6:485–489.
- 103. Caliskan MK, Sen BH. Endodontic treatment of teeth with apical periodontitis using calcium hydroxide: A long-term study. Endod Dent Traumatol 1996;12:215–221.
- 104. Caplan DJ, Weintraub JA. Factors related to loss of root canal filled teeth. J Public Health Dent 1997;57:31–39.
- 105. Cheung GS, Chan TK. Long-term survival of primary root canal treatment carried out in a dental teaching hospital. Int Endod J 2003;36:117–128.
- 106. Cheung GS. Survival of first-time non-surgical root canal treatment performed in a dental teaching hospital. Oral Surg Oral Med Oral Pathol Oral Radiol Endod 2002;93:596–604.
- 107. Chugal NM, Clive JM, Spangberg LS. A prognostic model for assessment of the outcome of endodontic treatment: Effect of biologic and diagnostic variables. Oral Surg Oral Med Oral Pathol Oral Radiol Endod 2001;91:342–352.
- 108. Creugers NH, Mentink AG, Kayser AF. An analysis of durability data on post and core restorations. J Dent 1993;21:281–284.
- 109. Eckerbom M, Magnusson T, Martinsson T. Reasons for and incidence of tooth mortality in a Swedish population. Endod Dent Traumatol 1992;8:230–234.
- 110. Friedman S. Treatment outcome and prognosis of endodontic therapy. In: Orstavik D, Pitt Ford TR (eds). Essential Endodontology. Oxford: Blackwell Science, 1998:367–401.
- 111. Friedman S. Treatment outcome in endodontics: The Toronto study. Phase 1: Initial treatment. J Endod 2003;29:787–793.
- 112. Fristad I, Molven O, Halse A. Nonsurgically retreated root filled teeth—Radiographic findings after 20–27 years. Int Endod J 2004;37:12–18.
- 113. Gutmann JL. Clinical, radiographic, and histologic perspectives on success and failure in endodontics. Dent Clin North Am 1992;36:379–392.

- 114. Jaoui L, Machtou P, Ouhayoun JP. Long-term evaluation of endodontic and periodontal treatment. Int Endod J 1995;28:249–254.
- 115. Kirkevang LL, Orstavik D, Horsted-Bindslev P, Wenzel A. Periapical status and quality of root fillings and coronal restorations in a Danish population. Int Endod J 2000;33:509–515.
- 116. Klevant FJ, Eggink CO. The effect of canal preparation on periapical disease. Int Endod J 1983;16:68–75.
- 117. Meeuwissen R, Eschen S. Twenty years of endodontic treatment. J Endod 1983;9:390–393.
- 118. Molven O, Halse A, Fristad I, MacDonald-Jankowski D. Periapical changes following root-canal treatment observed 20–27 years postoperatively. Int Endod J 2002;35:784–790.
- 119. Orstavik D, Qvist V, Stoltze K. A multivariate analysis of the outcome of endodontic treatment. Eur J Oral Sci 2004;112:224–230.
- 120. Peak JD, Hayes SJ, Bryant ST, Dummer PM. The outcome of root canal treatment. A retrospective study within the armed forces (Royal Air Force). Br Dent J 2001;190:140–144.
- 121. Pekruhn RB. The incidence of failure following single-visit endodontic therapy. J Endod 1986;12:68–72.
- 122. Pettiette MT, Delano EO, Trope M. Evaluation of success rate of endodontic treatment performed by students with stainlesssteel K-files and nickel-titanium hand files. J Endod 2001;27:124–127.
- 123. Ray HA, Trope M. Periapical status of endodontically treated teeth in relation to the technical quality of the root filling and the coronal restoration. Int Endod J 1995;28:12–18.
- 124. Salehrabi R, Rotstein I. Endodontic treatment outcomes in a large patient population in the USA: An epidemiological study. J Endod 2004;30:846–850.
- 125. Sjogren U, Hagglund B, Dundqvist G, Wing K. Factors affecting the long-term results of endodontic treatment. J Endod 1990;16:498–504.
- 126. Smith CS, Setchell DJ, Harty FJ. Factors influencing the success of conventional root canal treatment—A five-year retrospective study. Int Endo J 1993;26:321–333.
- 127. Swartz DB, Skidmore AE, Griffin JA. Twenty years of endodontic success and failure. J Endod 1983;9:198–202.
- 128. Tronstad L, Asbjornsen K, Doving L, Pedersen I, Eriksen HM. Influence of coronal restorations on the periapical health of endodontically treated teeth. Endod Dent Traumatol 2000;16:218–221.
- 129. Turner CH. The utilization of roots to carry post-retained crowns. J Oral Rehabil 1982;9:193–202.
- 130. Valderhaug J, Jokstad A, Ambjornsen E, Norheim PW. Assessment of the periapical and clinical status of crowned teeth over 25 years. J Dent 1997;25:97–105.
- 131. Vire DE. Failure of endodontically treated teeth: Classification and evaluation. J Endod 1991;17:338–342.
- 132. Weiger R, Axmann-Kremar D, Lost C. Prognosis of conventional root canal treatment reconsidered. Endod Dent Traumatol 1998;14:1–9.
- 133. Weine FS, Wax AH, Wenckus CS. Retrospective study of tapered, smooth post systems in place for 10 years or more. J Endod 1991;17:293–297.
- 134. Willershausen B, Tekyatan H, Krummenauer F, Briseno Marroquin B. Survival rate of endodontically treated teeth in relation to conservative vs post insertion techniques—A retrospective study. Eur J Med Res 2005;10:204–208.
- 135. Albrektsson T, Zarb G, Worthington P, Eriksson AR. The long term efficacy of currently used dental implants: A review and proposed criteria of success. Int J Oral Maxillofac Implants 1986;1:11–25.

Section 4 Members

Reviewer

Syngcuk Kim, DDS, PhD Department of Endodontics University of Pennsylvania School of Dentistry Philadelphia, Pennsylvania

Co-Reviewer

Mian K. Iqbal, DMD, MS

Department of Endodontics University of Pennsylvania School of Dentistry Philadelphia, Pennsylvania

Section Chair

Kenneth M. Hargreaves, DDS, PhD Department of Endodontics University of Texas Health Science Center San Antonio, Texas

Section Secretary

David M. Shafer, DMD West Simsbury, Connecticut

Section Participants

Robert J. Cronin, Jr, DDS, MS

Department of Prosthodontics University of Texas Health Science Center San Antonio, Texas

Shimon Friedman, DMD

Department of Endodontics University of Toronto Faculty of Dentistry Toronto, Ontario, Canada

Jeffrey W. Hutter, DMD, MEd

Department of Endodontics Boston University School of Dental Medicine Boston, Massachusetts

Karl Keiser, DDS, MS

Department of Endodontics University of Texas Health Science Center San Antonio, Texas **Rodger A. Lawton, DMD** Olympia, Washington

Samuel B. Low, DDS, MS, MEd

Department of Periodontology University of Florida College of Dentistry Gainesville, Florida

Paul Robertson, DDS

University of Washington School of Dentistry Seattle, Washington

Phillip J. Sheridan, DDS

Mayo Clinic Rochester, Minnesota

Mark S. Wolff, DDS, PhD

Department of Cariology and Operative Dentistry New York University College of Dentistry New York, New York

SECTION 4 CONSENSUS REPORT

For teeth requiring endodontic treatment, what are the differences in outcomes of restored endodontically treated teeth compared to implant-supported restorations?

Members of Section 4 evaluated the systematic review on the relative outcomes of endodontically treated teeth as compared to implant-supported restorations. The focused PICO question addressed by the authors, Syngcuk Kim and Mian K. Iqbal, of the evidence-based systematic review is: For teeth requiring endodontic treatment, what are the differences in outcomes of restored endodontically treated teeth compared to implant-supported restorations?

1. Does the section agree that the systematic review is complete and accurate?

The section agreed that the systematic review was complete and accurate. In addition, we believe that this PICO question addresses a critical issue in dental care. However, we note in particular that the PICO question is limited to the restored single-tooth implant and the restored endodontically treated tooth.

The rationale and approach of the systematic review were considered appropriate for evaluating the survival of the restored single-tooth implant and the restored endodontically treated tooth. For this focused question on the restored single-tooth implant and the restored endodontically treated tooth, survival is an appropriate and available outcome measure that permits evaluation of the 2 therapeutic approaches. The literature search and methods are well described, and overall the section believes that the review is thoughtful in considering the PICO question in the context of comprehensive patient care.

2. Has any new information been generated or discovered since the review cutoff time?

There were 2 investigations available after the review cutoff time. The first is a study by Doyle et al (Doyle SL, Hodges JS, Pesun IJ, Law AS, Bowles WR. Retrospective cross-sectional comparison of initial nonsurgical endodontic treatment and single-tooth implants. J Endod 2006;32:822–827), which is the only article that directly compared restored singletooth implants with endodontically treated teeth with coronal restorations. The conclusions are consistent with the systematic review and the results have been included in the statistical analysis. The second is a review article by Torabinejad and Goodacre (Torabinejad M, Goodacre CJ. Endodontic or dental implant therapy: The factors affecting treatment planning. J Am Dent Assoc 2006;137:973–977) that presented no new data, and therefore was not included in the analysis. However, the expert opinion is consistent with conclusions of the systematic review.

In addition, it is important to note that the results from this systematic review generated implant survival rates quite similar to the implant survival rates reported in the systematic review of Section 3.

3. Does the section agree with the interpretation and conclusion of the reviewers?

The section agrees with the reviewers that the quality and methodology of the published literature were not ideal for addressing this PICO question and therefore the conclusions are suggestive but not definitive. The state of the present literature does not include clinical trials in which the restored endodontically treated tooth and the restored single-tooth implant are randomly allocated to sites where either treatment can be used.

The section agrees with the interpretations and conclusions of the systematic review with the following consideration. We discussed the reviewers' statement that "priority should be given first to treatment modalities that aim at preserving the natural dentition." The section suggests that, in the absence of randomized controlled trials, the choice of therapy between restored single-tooth implants and restored endodontically treated teeth should be based on consideration of treatment complexity and the patient's informed decision, since the systematic review showed both to be viable treatment alternatives. Relevant issues to consider are the practitioner's training/experience and treatment complexity, which may include but are not limited to active caries, systemic illnesses, periodontal prognosis, and costs.

The section recognizes that continued introduction of new technology in both restored single-tooth implants and restored endodontically treated teeth may affect outcome measurements and suggests that continued systematic reviews are necessary to make contemporary clinical decisions.

4. What further research needs to be done relative to the PICO question?

Clinical trials should evaluate health outcomes in the use of implants and endodontically treated teeth that support prostheses randomly allocated to different sites. It is a priority that such research uses validated outcome measures, employs standardized criteria of success, accounts for selected prosthetic restorations, and evaluates risk factors for restored implants and restored endodontically treated teeth. The outcome measures and criteria should address biological, functional, and esthetic factors as well as quality-of-life measures, cost-benefit ratio for placement and maintenance, and adverse effects. The section also suggests that future research should evaluate the effect of implants and endodontically treated teeth on systemic health.

Future research should consider the impact of restoration modalities (eg, post and cores) or other endodontic procedures (eg, primary treatment, retreatment, surgical treatment) on outcomes of endodontically treated teeth. These initiatives should also consider the impact of subsequent treatment on osseointegration and outcomes of restored implants. Retrospective studies may be most valuable in planning prospective randomized controlled trials. All of the above studies should include a focus on observation periods greater than 10 years.

5. How can the information from the systematic review be applied for patient management?

This systematic review confirmed that both restored single-tooth implants and restored endodontically treated teeth have excellent survival rates with average study periods of 5 to 8 years.

There are few comparative studies to guide practitioners and patients where the restored singletooth implant or the restored endodontically treated tooth are equally possible therapeutic approaches. In such cases, the results of the systematic review suggest that the treatment decision is a matter of clinical judgment and informed patient preference.

WEB ONLY

Basis for Exclusion							
Study	Surgical technique	Quality of life	Review/ opinion	Different focus	Other		
Andersson ⁶¹		Х		Х			
Appleton et al ⁶²				Х			
Bakaeen et al ⁶³					In vitro		
Balshi et al ⁶⁴				Х			
Buser ⁶⁵	Х						
Carrion and Barbosa ⁶⁶			Х				
Christensen ⁶⁷	Х						
Creugers et al ²			Х				
Fugazzotto ⁶⁸				Х			
Ganeles and Wismeijer ⁶⁹			Х				
Ghorbani and Pipko ⁷⁰	Х						
Gomes et al ⁷¹					< 5 patients		
Hebel et al ⁷²			Х	Х			
Hess et al ⁷³			Х				
Knox et al ⁷⁴					< 5 patients		
Kosinski ⁷⁵	Х						
Krennmair and Ulm ⁷⁶				Х			
Lew et al ⁷⁷	Х						
Lytle ⁷⁸				Х			
McArdle and Clarizio ⁷⁹	Х						
Muftu and Chapman ⁸⁰				Х			
Nowzari et al ⁸¹	Х				Case report		
Pohl et al ⁸²	Х			Х			
Rounsavelle ⁸³	Х						
Ruskin et al ⁸⁴			Х				
Tang and Naylor ⁸⁵			Х				
Toljanic and Baer ⁸⁶			Х				
Vergara ⁸⁷					<10 patients		
Vermylen et al ⁸⁸		Х					
Wöhrle ⁸⁹	Х						

 Table W1
 Single-Tooth Implant Studies Excluded from Meta-Analysis and the Basis for Exclusion

	Exclusion reason					
Study	Used clinical/ radiographic criteria for success	Survival rate could not be extracted	Coronal restoration not specified	Review/ opinion paper		
Barbakow et al ¹⁰²	Х	Х	Х			
Caliskan and Sen ¹⁰³		Х	Х			
Caplan and Weintraub ¹⁰⁴			Х			
Cheung and Chan ¹⁰⁵	Х	Х				
Cheung ¹⁰⁶	Х	Х				
Chugal et al ¹⁰⁷	Х	Х	Х			
Creugers et al ¹⁰⁸				Х		
Eckerbom et al ¹⁰⁹		Х	Х			
Friedman ¹¹⁰				Х		
Friedman ¹¹¹	Х	Х				
Fristad et al ¹¹²	Х	Х	Х			
Gutmann ¹¹³				Х		
Jaoui et al ¹¹⁴	Х	Х	Х			
Kirkevang et al ¹¹⁵	Х	Х	Х			
Klevant and Eggink ¹¹⁶	Х	Х	Х			
Meeuwissen and Eschen ¹¹	17		Х			
Molven et al ¹¹⁸	Х	Х	Х			
Orstavik et al ¹¹⁹	Х	Х	Х			
Peak et al ¹²⁰	Х					
Pekruhn ¹²¹	Х	Х	Х			
Pettiette et al ¹²²	Х	Х	Х			
Ray and Trope ¹²³	Х	Х				
Salehrabi and Rotstein ¹²⁴			Х			
Sjogren et al ¹²⁵	Х	Х	Х			
Smith et al ¹²⁶	Х	Х	Х			
Swartz et al ¹²⁷	Х	Х				
Tronstad et al ¹²⁸	Х	Х				
Turner 129		Х				
Valderhaug et al ¹³⁰	Х	Х				
Vire ¹³¹		Х	Х			
Weiger et al ¹³²				Х		
Weine et al ¹³³		Х				
Willershausen et al ¹³⁴	Х	Х				

Table W2 Root Canal-Treated Studies Excluded from Systematic Review and Basis for Exclusion